

## **Anti-CSF2RA Antibody (A100585)**

#### Specifications:

Name: Anti-CSF2RA Antibody

Description: Rabbit polyclonal antibody to CSF2RA.

Applications: WB, ELISA

Recommended Dilutions: WB: 1:500-1:1000, ELISA: 1:10000

Reactivity: Human

Immunogen: Synthetic peptide derived from the Internal region of human CSF2RA (amino acids

121-170).

Host: Rabbit

Clonality: Polyclonal

Isotype: IgG

Conjugate: Unconjugated

Purification: The antibody was affinity-purified from rabbit antiserum by affinity-chromatography using

peptide.

Molecular Weight: 46kDa

Product Form: Liquid


Formulation: Supplied in Phosphate Buffered Saline (without Mg2+ and Ca2+), pH 7.4, with 150mM

NaCl, 0.02% Sodium Azide, and 50% Glycerol.

Storage: Shipped at 4°C. Upon delivery aliquot and store at -20°C. Avoid freeze / thaw cycles.

Disclaimer: This product is for research use only. It is not intended for diagnostic or therapeutic use.

#### Images:



Western blot analysis of lysate from L929 cells using Anti-CSF2RA Antibody.

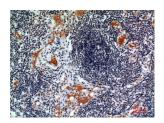


# **Anti-CSF2RA Antibody (A100585)**

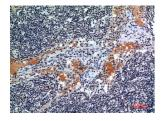
### Images continued:



Western blot analysis of L929 cells using Anti-CSF2RA Antibody.



Immunohistochemical analysis of paraffin-embedded human lymph using Anti-CSF2RA Antibody.



Immunohistochemical analysis of paraffin-embedded human lymph using Anti-CSF2RA Antibody.