

Anti-IL16 Antibody (A101418)

Specifications:

Name: Anti-IL16 Antibody

Description: Rabbit polyclonal antibody to IL16.

Applications: WB, ELISA

Recommended Dilutions: WB: 1:500-1:1000, ELISA: 1:10000

Reactivity: Human

Immunogen: Synthetic peptide derived from the C-terminal region of human IL16 (amino acids

1281-1330).

Host: Rabbit

Clonality: Polyclonal

Isotype: IgG

Conjugate: Unconjugated

Purification: The antibody was affinity-purified from rabbit antiserum by affinity-chromatography using

peptide.

Molecular Weight: 141kDa

Product Form: Liquid


Formulation: Supplied in Phosphate Buffered Saline (without Mg2+ and Ca2+), pH 7.4, with 150mM

NaCl, 0.02% Sodium Azide, and 50% Glycerol.

Storage: Shipped at 4°C. Upon delivery aliquot and store at -20°C. Avoid freeze / thaw cycles.

Disclaimer: This product is for research use only. It is not intended for diagnostic or therapeutic use.

Images:




Western blot analysis of lysate from 293 cells using Anti-IL16 Antibody.




Anti-IL16 Antibody (A101418)

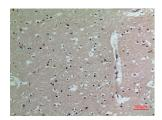
Images continued:



Western blot analysis of 293, HepG BXPC 3, Raji, mouse lung, mouse brain, mouse spleen cells using Anti-IL16 Antibody.



Immunohistochemical analysis of paraffin-embedded human brain using Anti-IL16 Antibody.



Immunohistochemical analysis of paraffin-embedded human brain using Anti-IL16 Antibody.