


## Anti-CD3D Antibody (A101514)

### Specifications:

Name:	Anti-CD3D Antibody
Description:	Rabbit polyclonal antibody to CD3D.
Applications:	WB, ELISA
Recommended Dilutions:	WB: 1:500-1:1000, ELISA: 1:10000
Reactivity:	Human
Immunogen:	Synthetic peptide derived from the Internal region of human CD3D (amino acids 41-90).
Host:	Rabbit
Clonality:	Polyclonal
lsotype:	lgG
Conjugate:	Unconjugated
Purification:	The antibody was affinity-purified from rabbit antiserum by affinity-chromatography using epitope-specific peptide.
Molecular Weight:	18kDa
Product Form:	Liquid
Formulation:	Supplied in Phosphate Buffered Saline (without Mg2+ and Ca2+), pH 7.4, with 150mM NaCl, 0.02% Sodium Azide, and 50% Glycerol.
Storage:	Shipped at 4°C. Upon delivery aliquot and store at -20°C. Avoid freeze / thaw cycles.
Disclaimer:	This product is for research use only. It is not intended for diagnostic or therapeutic use.

### Images:

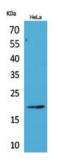


Western blot analysis of extracts from HeLa cells using Anti-CD3D Antibody.


# antibodies

## Anti-CD3D Antibody (A101514)

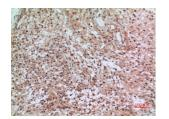
#### Images continued:



Western blot analysis of HeLa cells using Anti-CD3D Antibody.



Immunohistochemical analysis of paraffin-embedded human liver using Anti-CD3D Antibody.



Immunohistochemical analysis of paraffin-embedded human brain using Anti-CD3D Antibody.