

Anti-CD31 Antibody [PECAM1/3527] (A249596)

Specifications:

Name: Anti-CD31 Antibody [PECAM1/3527]

Description: Mouse monoclonal [PECAM1/3527] antibody to CD31.

Applications: Flow Cytometry, IF, IHC-P

Recommended Dilutions: Flow Cytometry: 1-2 μg/million cells, IF: 1-2 μg/ml, IHC-P: 1-2 μg/ml

Reactivity: Human

Immunogen: Recombinant fragment, around amino acids 625-738, of human CD31 protein. The exact

sequence is proprietary.

Host: Mouse

Clonality: Monoclonal

Clone ID: PECAM1/3527

Isotype: IgG

Conjugate: Unconjugated

Purification: Protein A/G chromatography.

Concentration: 200 µg/ml

Product Form: Liquid

Formulation: Supplied in 10mM Phosphate Buffered Saline with 0.05% BSA and 0.05% Sodium Azide.

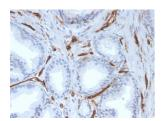
Storage: Shipped at 4°C. Upon delivery aliquot and store at -20°C. Avoid freeze / thaw cycles.

General Notes: This monoclonal antibody is also available in a different formulation without BSA and

Sodium Azide - Anti-CD31 Antibody [PECAM1/3527] - BSA and Azide free (A252776).

Disclaimer: This product is for research use only. It is not intended for diagnostic or therapeutic use.

Images:

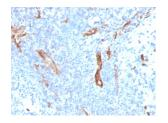


Immunohistochemical analysis of formalin-fixed, paraffin-embedded human prostate using Anti-CD31 Antibody [PECAM1/3527].

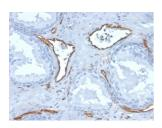


Anti-CD31 Antibody [PECAM1/3527] (A249596)

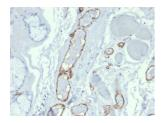
Images continued:



Immunohistochemical analysis of formalin-fixed, paraffin-embedded human prostate using Anti-CD31 Antibody [PECAM1/3527].



Immunohistochemical analysis of formalin-fixed, paraffin-embedded human prostate using Anti-CD31 Antibody [PECAM1/3527].



Immunohistochemical analysis of formalin-fixed, paraffin-embedded human tonsil using Anti-CD31 Antibody [PECAM1/3527].