

Anti-Bcl-2 Antibody [rBCL2/782] (A249862)

Specifications:

Name: Anti-Bcl-2 Antibody [rBCL2/782]

Description: Recombinant mouse monoclonal [rBCL2/782] antibody to Bcl-2.

Specificity: This antibody recognizes a protein of 25-26kDa, identified as the bcl-2 alpha oncoprotein. It

shows no cross-reaction with Bcl-x or Bax protein. Expression ofbcl-2 alpha oncoprotein inhibits the programmed cell death (apoptosis). In most follicular lymphomas, neoplastic germinal centers express high levels of bcl-2 alpha protein, whereas the normal or hyperplastic germinal centers are negative. Consequently, this antibody is valuable when distinguishing between reactive and neoplastic follicular proliferation in lymph node

biopsies. It may also be used in distinguishing between those follicular lymphomas that express bcl-2 protein and the small number in which the neoplastic cells are bcl-2 negative.

Applications: Flow Cytometry, IF, WB, IHC-P

Recommended Dilutions: Flow Cytometry: 1-2 μg/million cells, IF: 1-2 μg/ml, WB: 1-2 μg/ml, IHC-P: 1-2 μg/ml

Reactivity: Human

Immunogen: Recombinant full-length human BCL2 protein.

Host: Mouse

Clonality: Monoclonal

Clone ID: rBCL2/782

Isotype: IgG1

Light Chains: kappa

Conjugate: Unconjugated

Purification: Protein A/G chromatography.

Concentration: 200 µg/ml

Product Form: Liquid

Formulation: Supplied in 10mM Phosphate Buffered Saline with 0.05% BSA and 0.05% Sodium Azide.

Storage: Shipped at 4°C. Upon delivery aliquot and store at -20°C. Avoid freeze / thaw cycles.

General Notes: This monoclonal antibody is also available in a different formulation without BSA and

Sodium Azide - Anti-Bcl-2 Antibody [rBCL2/782] - BSA and Azide free (A253042).



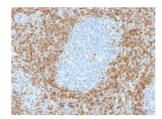
Anti-Bcl-2 Antibody [rBCL2/782] (A249862)

Specifications continued:

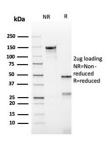
Disclaimer:

This product is for research use only. It is not intended for diagnostic or therapeutic use.

Images:




Immunohistochemical analysis of formalin-fixed, paraffin-embedded human tonsil using Anti-Bcl-2 Antibody [rBCL2/782].



SDS-PAGE analysis of Anti-Bcl-2 Antibody [rBCL2/782] under non-reduced and reduced conditions; showing intact IgG and intact heavy and light chains, respectively. SDS-PAGE analysis confirms the integrity and purity of the antibody.



Western blot analysis of MCF-7 cell lysate using Anti-Bcl-2 Antibody [rBCL2/782].



Immunohistochemical analysis of formalin-fixed, paraffin-embedded human follicular lymphoma using Anti-Bcl-2 Antibody [rBCL2/782].