

Anti-Ferritin Light Chain Antibody [FTL/1388] - BSA and Azide free (A251830)

Specifications:

Name: Anti-Ferritin Light Chain Antibody [FTL/1388] - BSA and Azide free

Description: Mouse monoclonal [FTL/1388] antibody to Ferritin Light Chain.

Applications: WB, IHC-P

Recommended Dilutions: WB: 1-2 μg/ml, IHC-P: 1-2 μg/ml

Reactivity: Human

Immunogen: Recombinant fragment, around amino acids 38-165, of human FTL protein. The exact

sequence is proprietary.

Host: Mouse

Clonality: Monoclonal

Clone ID: FTL/1388

Isotype: IgG2a

Light Chains: kappa

Conjugate: Unconjugated

Purification: Protein A/G chromatography.

Concentration: 1 mg/ml

Product Form: Liquid

Formulation: Supplied in 10mM Phosphate Buffered Saline; without Sodium Azide and carrier free.

Storage: Shipped at 4°C. Upon delivery aliquot and store at -20°C. Avoid freeze / thaw cycles.

General Notes: This monoclonal antibody is also available in a different formulation with BSA and Sodium

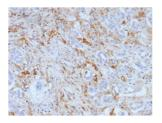
Azide - Anti-Ferritin Light Chain Antibody [FTL/1388] (A248648).

Disclaimer: This product is for research use only. It is not intended for diagnostic or therapeutic use.

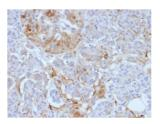


Anti-Ferritin Light Chain Antibody [FTL/1388] - BSA and Azide free (A251830)


Images:




Immunohistochemical analysis of formalin-fixed, paraffin-embedded human pancreas using Anti-Ferritin Light Chain Antibody [FTL/1388].



Immunohistochemical analysis of formalin-fixed, paraffin-embedded human pancreas using Anti-Ferritin Light Chain Antibody [FTL/1388].



SDS-PAGE analysis of Anti-Ferritin Light Chain Antibody [FTL/1388] under non-reduced and reduced conditions; showing intact IgG and intact heavy and light chains, respectively. SDS-PAGE analysis confirms the integrity and purity of the antibody.



Western blot analysis of human HeLa cell lysate using Anti-Ferritin Light Chain Antibody [FTL/1388].