

## Anti-Integrin beta 3 Antibody [ITGB3/2145] - BSA and Azide free (A252262)

## Specifications:

Name: Anti-Integrin beta 3 Antibody [ITGB3/2145] - BSA and Azide free

Description: Mouse monoclonal [ITGB3/2145] antibody to Integrin beta 3.

Specificity: This antibody is useful for classification of megakaryoblastic leukemia.

Applications: IHC-P

Recommended Dilutions: IHC-P: 1-2 µg/ml

Reactivity: Human

Immunogen: Recombinant fragment, around amino acids 385-490, of human ITGB3 protein. The exact

sequence is proprietary.

Host: Mouse

Clonality: Monoclonal

Clone ID: ITGB3/2145

Isotype: IgG2b

Light Chains: kappa

Conjugate: Unconjugated

Purification: Protein A/G chromatography.

Concentration: 1 mg/ml

Product Form: Liquid

Formulation: Supplied in 10mM Phosphate Buffered Saline; without Sodium Azide and carrier free.

Storage: Shipped at 4°C. Upon delivery aliquot and store at -20°C. Avoid freeze / thaw cycles.

General Notes: This monoclonal antibody is also available in a different formulation with BSA and Sodium

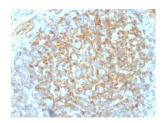
Azide - Anti-Integrin beta 3 Antibody [ITGB3/2145] (A249082).

Disclaimer: This product is for research use only. It is not intended for diagnostic or therapeutic use.

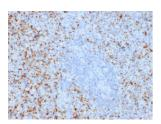


## Anti-Integrin beta 3 Antibody [ITGB3/2145] - BSA and Azide free (A252262)

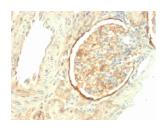
## Images:



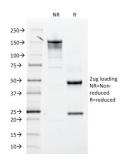
Immunohistochemical analysis of formalin-fixed, paraffin-embedded human tonsil using Anti-Integrin beta 3 Antibody [ITGB3/2145].



Immunohistochemical analysis of formalin-fixed, paraffin-embedded human spleen using Anti-Integrin beta 3 Antibody [ITGB3/2145].



Immunohistochemical analysis of formalin-fixed, paraffin-embedded human kidney using Anti-Integrin beta 3 Antibody [ITGB3/2145].



SDS-PAGE analysis of Anti-Integrin beta 3 Antibody [ITGB3/2145] under non-reduced and reduced conditions; showing intact IgG and intact heavy and light chains, respectively. SDS-PAGE analysis confirms the integrity and purity of the antibody.