

## Anti-Ki67 Antibody [MKI67/2462] - BSA and Azide free (A252525)

## Specifications:

Name: Anti-Ki67 Antibody [MKI67/2462] - BSA and Azide free

Description: Mouse monoclonal [MKI67/2462] antibody to Ki67.

Applications: Flow Cytometry, IF, WB, IHC-P

Recommended Dilutions: Flow Cytometry: 1-2 μg/million cells, IF: 1-2 μg/ml, WB: 1-2 μg/ml, IHC-P: 1-2 μg/ml

Reactivity: Human

Immunogen: Recombinant fragment, around amino acids 2293-2478, of human Ki67 protein. The exact

sequence is proprietary.

Host: Mouse

Clonality: Monoclonal

Clone ID: MKI67/2462

Isotype: IgG2b

Light Chains: kappa

Conjugate: Unconjugated

Purification: Protein A/G chromatography.

Concentration: 1 mg/ml

Product Form: Liquid

Formulation: Supplied in 10mM Phosphate Buffered Saline; without Sodium Azide and carrier free.

Storage: Shipped at 4°C. Upon delivery aliquot and store at -20°C. Avoid freeze / thaw cycles.

General Notes: This monoclonal antibody is also available in a different formulation with BSA and Sodium

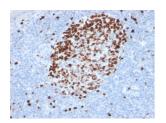
Azide - Anti-Ki67 Antibody [MKI67/2462] (A249345).

Disclaimer: This product is for research use only. It is not intended for diagnostic or therapeutic use.

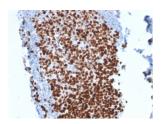


## Anti-Ki67 Antibody [MKI67/2462] - BSA and Azide free (A252525)

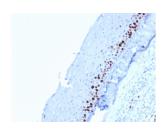
## Images:



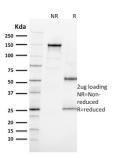
Immunohistochemical analysis of formalin-fixed, paraffin-embedded human tonsil using Anti-Ki67 Antibody [MKI67/2462].



Immunohistochemical analysis of formalin-fixed, paraffin-embedded human tonsil using Anti-Ki67 Antibody [MKI67/2462].



Immunohistochemical analysis of formalin-fixed, paraffin-embedded human tonsil-skin using Anti-Ki67 Antibody [MKI67/2462].



SDS-PAGE analysis of Anti-Ki67 Antibody [MKI67/2462] under non-reduced and reduced conditions; showing intact IgG and intact heavy and light chains, respectively. SDS-PAGE analysis confirms the integrity and purity of the antibody.