

## Anti-GLUT1 Antibody [GLUT1/2475] - BSA and Azide free (A253158)

#### Specifications:

Name: Anti-GLUT1 Antibody [GLUT1/2475] - BSA and Azide free

Description: Mouse monoclonal [GLUT1/2475] antibody to GLUT1.

Specificity: This antibody recognizes a protein of 55kDa, which is identified as GLUT-1. Glucose

transporters are integral membrane glycoproteins involved in transporting glucose into most cells. There are many types of glucose transport carrier proteins, designated as Glut-1 to Glut-12. Glut-1 is a major glucose transporter in the mammalian blood-brain barrier. It is expressed in high density on the membranes of human erythrocytes and the brain capillaries that comprise the blood-brain barrier. Glut-1 is expressed at variable levels in many human tissues. Overexpression of Glut-1 has been linked to tumor progression or poor survival of patients with carcinomas of the colon, breast, cervical, lung, bladder and mesothelioma. Glut-1 is a sensitive and specific marker for the differentiation of malignant

mesothelioma (positive) from reactive mesothelium (negative).

Applications: ELISA, Flow Cytometry, IF, WB, IHC-P

Recommended Dilutions: ELISA: 1-2 μg/ml, Flow Cytometry: 1-2 μg/million cells, IF: 1-2 μg/ml, WB: 1-2 μg/ml, IHC-P:

1-2 µg/ml

Reactivity: Human

Immunogen: Recombinant fragment, around amino acids 203-305, of human GLUT1 protein. The exact

sequence is proprietary.

Host: Mouse

Clonality: Monoclonal

Clone ID: GLUT1/2475

Isotype: IgG2b

Light Chains: kappa

Conjugate: Unconjugated

Purification: Protein A/G chromatography.

Concentration: 1 mg/ml

Product Form: Liquid

Formulation: Supplied in 10mM Phosphate Buffered Saline; without Sodium Azide and carrier free.

Storage: Shipped at 4°C. Upon delivery aliquot and store at -20°C. Avoid freeze / thaw cycles.



# Anti-GLUT1 Antibody [GLUT1/2475] - BSA and Azide free (A253158)

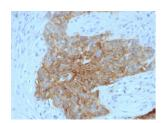
### Specifications continued:

General Notes: This monoclonal antibody is also available in a different formulation with BSA and Sodium

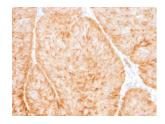
Azide - Anti-GLUT1 Antibody [GLUT1/2475] (A249978).

Disclaimer: This product is for research use only. It is not intended for diagnostic or therapeutic use.


### Images:



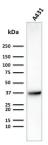
Immunohistochemical analysis of formalin-fixed, paraffin-embedded human tongue using Anti-GLUT1 Antibody [GLUT1/2475].



Immunohistochemical analysis of formalin-fixed, paraffin-embedded human bladder carcinoma using Anti-GLUT1 Antibody [GLUT1/2475].



SDS-PAGE analysis of Anti-GLUT1 Antibody [GLUT1/2475] under non-reduced and reduced conditions; showing intact IgG and intact heavy and light chains, respectively. SDS-PAGE analysis confirms the integrity and purity of the antibody.



Western blot analysis of human A431 cell lysate using Anti-GLUT1 Antibody [GLUT1/2475].