

Anti-SUMO-1 Antibody [SUMO1/1188] - BSA and Azide free (A253448)

Specifications:

Name: Anti-SUMO-1 Antibody [SUMO1/1188] - BSA and Azide free

Description: Mouse monoclonal [SUMO1/1188] antibody to SUMO-1.

Specificity: This antibody is specific to SUMO-1 and shows no cross-reaction with either SUMO-2 or

SUMO-3. The small ubiquitin-related modifier (SUMO) proteins, which include SUMO-1, SUMO-2 and SUMO-3, belong to the ubiquitin-like protein family. Like ubiquitin, the SUMO proteins are synthesized as precursor proteins that undergo processing before conjugation to target proteins. Also, both utilize the E1, E2, and E3 cascade enzymes for conjugation. However, SUMO and ubiquitin differ with respect to targeting. Ubiquitination predominantly targets proteins for degradation, whereas sumoylation targets proteins to a variety of cellular processing, including nuclear transport, transcriptional regulation, apoptosis and protein stability. The unconjugated SUMO-1 protein localizes to the nuclear membrane.

Applications: Flow Cytometry, IF, WB, IHC-P

Recommended Dilutions: Flow Cytometry: 1-2 μg/million cells, IF: 1-2 μg/ml, WB: 1-2 μg/ml, IHC-P: 1-2 μg/ml

Reactivity: Human, Rat

Immunogen: Recombinant human SUMO1 protein.

Host: Mouse

Clonality: Monoclonal

Clone ID: SUMO1/1188

Isotype: IgG1

Light Chains: kappa

Conjugate: Unconjugated

Purification: Protein A/G chromatography.

Concentration: 1 mg/ml

Product Form: Liquid

Formulation: Supplied in 10mM Phosphate Buffered Saline; without Sodium Azide and carrier free.

Storage: Shipped at 4°C. Upon delivery aliquot and store at -20°C. Avoid freeze / thaw cycles.

General Notes: This monoclonal antibody is also available in a different formulation with BSA and Sodium

Azide - Anti-SUMO-1 Antibody [SUMO1/1188] (A250268).



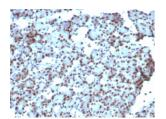
Anti-SUMO-1 Antibody [SUMO1/1188] - BSA and Azide free (A253448)

Specifications continued:

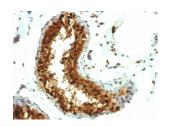
Disclaimer:

This product is for research use only. It is not intended for diagnostic or therapeutic use.

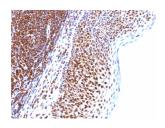
Images:



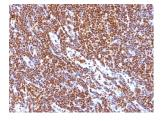
Immunohistochemical analysis of formalin-fixed, paraffin-embedded human ovarian carcinoma using Anti-SUMO-1 Antibody [SUMO1/1188].



Immunohistochemical analysis of formalin-fixed, paraffin-embedded human testicular carcinoma using Anti-SUMO-1 Antibody [SUMO1/1188].



Immunohistochemical analysis of formalin-fixed, paraffin-embedded human tonsil using Anti-SUMO-1 Antibody [SUMO1/1188].



Immunohistochemical analysis of formalin-fixed, paraffin-embedded human tonsil using Anti-SUMO-1 Antibody [SUMO1/1188].