

Anti-CD14 Antibody [LPSR/2386] - BSA and Azide free (A253760)

Specifications:

Name: Anti-CD14 Antibody [LPSR/2386] - BSA and Azide free

Description: Mouse monoclonal [LPSR/2386] antibody to CD14.

Specificity: This antibody recognizes a protein of 55kDa, identified as CD14 (also known

lipopolysaccharide receptor). CD14 is expressed strongly on monocytes and macrophage

and weakly on the surface of neutrophils. CD14 is anchored to cells by linkage to

glycosylphosphatidylinositol (GPI) and functions as a high affinity receptor for complexes of

LPS and LPS binding protein (LBP). Soluble CD14, also binding to LPS, acts at

physiological concentration as an LPS agonist and has, at higher concentrations, an LPS

antagonizing effect in cell activation.

Applications: WB, Flow Cytometry, IHC-P

Recommended Dilutions: WB: 1-2 μg/ml, Flow Cytometry: 1-2 μg/million cells, IHC-P: 1-2 μg/ml

Reactivity: Human

Immunogen: Recombinant fragment, around amino acids 25-148, of human CD14 protein. The exact

sequence is proprietary.

Host: Mouse

Clonality: Monoclonal

Clone ID: LPSR/2386

Isotype: IgG1

Light Chains: kappa

Conjugate: Unconjugated

Purification: Protein A/G chromatography.

Concentration: 1 mg/ml

Product Form: Liquid

Formulation: Supplied in 10mM Phosphate Buffered Saline; without Sodium Azide and carrier free.

Storage: Shipped at 4°C. Upon delivery aliquot and store at -20°C. Avoid freeze / thaw cycles.

General Notes: This monoclonal antibody is also available in a different formulation with BSA and Sodium

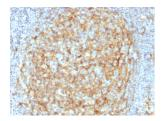
Azide - Anti-CD14 Antibody [LPSR/2386] (A250580).

Disclaimer: This product is for research use only. It is not intended for diagnostic or therapeutic use.

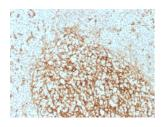


Anti-CD14 Antibody [LPSR/2386] - BSA and Azide free (A253760)

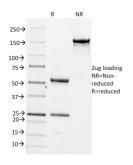
Images:




Immunohistochemical analysis of formalin-fixed, paraffin-embedded human lymph node using Anti-CD14 Antibody [LPSR/2386].



Immunohistochemical analysis of formalin-fixed, paraffin-embedded human tonsil using Anti-CD14 Antibody [LPSR/2386].



SDS-PAGE analysis of Anti-CD14 Antibody [LPSR/2386] under non-reduced and reduced conditions; showing intact IgG and intact heavy and light chains, respectively. SDS-PAGE analysis confirms the integrity and purity of the antibody.



Western blot analysis of A549 cell lysate using Anti-CD14 Antibody [LPSR/2386].