

## Anti-CD20 Antibody [MS4A1/3411] - BSA and Azide free (A253771)

### Specifications:

Name: Anti-CD20 Antibody [MS4A1/3411] - BSA and Azide free

Description: Mouse monoclonal [MS4A1/3411] antibody to CD20.

Specificity: This antibody recognizes a protein of 30-33kDa, which is identified as CD20. It is a non-lq

differentiation antigen of B-cells and its expression is restricted to normal and neoplastic B-cells, being absent from all other leukocytes and tissues. CD20 is expressed by pre-B-cells and persists during all stages of B-cell maturation but is lost upon terminal differentiation into plasma cells. This MAb can be used for immunophenotyping of leukemia and malignant cells, B lymphocyte detection in peripheral blood and B cell localization in tissues. It reacts with the majority of B-cells present in peripheral blood and lymphoid tissues and their derived lymphomas. In lymphoid tissue, germinal center blasts and B-immunoblasts are particularly reactive. It is a reliable antibody for ascribing a B-cell phenotype in known lymphoid tissues. Rarely, CD20-positive T-cell lymphomas have been reported. Reactivity has also been noted with Reed-Sternberg cells in cases of Hodgkin s

disease, particularly of lymphocyte predominant type.

Applications: ELISA, WB, Flow Cytometry, IF, IHC-P

Recommended Dilutions: WB: 1-2 μg/ml, Flow Cytometry: 1-2 μg/million cells, IF: 1-2 μg/ml, IHC-P: 1-2 μg/ml

Reactivity: Human

Immunogen: Recombinant fragment, within amino acids 213-297, of human MS4A1 protein. The exact

sequence is proprietary.

Host: Mouse

Clonality: Monoclonal

Clone ID: MS4A1/3411

Isotype: IgG2b

Light Chains: kappa

Conjugate: Unconjugated

Purification: Protein A/G chromatography.

Concentration: 1 mg/ml

Product Form: Liquid

Formulation: Supplied in 10mM Phosphate Buffered Saline; without Sodium Azide and carrier free.



# Anti-CD20 Antibody [MS4A1/3411] - BSA and Azide free (A253771)

#### Specifications continued:

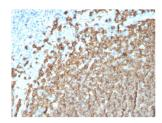
Storage: Shipped at 4°C. Upon delivery aliquot and store at -20°C. Avoid freeze / thaw cycles.

General Notes: This monoclonal antibody is also available in a different formulation with BSA and Sodium


Azide - Anti-CD20 Antibody [MS4A1/3411] (A250591).

Disclaimer: This product is for research use only. It is not intended for diagnostic or therapeutic use.


#### Images:



Immunohistochemical analysis of formalin-fixed, paraffin-embedded human tonsil using Anti-CD20 Antibody [MS4A1/3411].



SDS-PAGE analysis of Anti-CD20 Antibody [MS4A1/3411] under non-reduced and reduced conditions; showing intact IgG and intact heavy and light chains, respectively. SDS-PAGE analysis confirms the integrity and purity of the antibody.

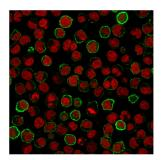


Flow cytometric analysis of Raji cells using Anti-CD20 Antibody [MS4A1/3411] followed by Goat Anti-Mouse IgG (CF® 488) (Blue). Isotype Control (Red).



# Anti-CD20 Antibody [MS4A1/3411] - BSA and Azide free (A253771)

### Images continued:



Immunofluorescent analysis of Raji cells stained with Anti-CD20 Antibody [MS4A1/3411] followed by Goat Anti-Mouse IgG (CF® 488) (Green). Nuclei are stained with RedDot.