

## **Anti-Growth Hormone Antibody [GH/4886R] (A277991)**

## Specifications:

Name: Anti-Growth Hormone Antibody [GH/4886R]

Description: Recombinant rabbit monoclonal [GH/4886R] antibody to Growth Hormone.

Specificity: Pituitary growth hormone (GH) plays a crucial role in stimulating and controlling the growth,

metabolism and differentiation of many mammalian cell types by modulating the synthesis

of multiple mRNA species. These effects are mediated by the binding of GH to its

membrane-bound receptor, GHR, and involve a phosphorylation cascade that results in the

modulation of numerous signaling pathways. GH is synthesized by acidophilic or

somatotropic cells of the anterior pituitary gland. Anti-GH is a useful marker in classification

of pituitary tumors and the study of pituitary disease (acromegaly).

Applications: IHC-P

Recommended Dilutions: IHC-P: 1-2 μg/ml

Reactivity: Human

Immunogen: Recombinant full-length human Growth Hormone.

Host: Rabbit

Clonality: Monoclonal

Clone ID: GH/4886R

Isotype: IgG

Conjugate: Unconjugated

Purification: Protein A/G chromatography.

Concentration: 200 μg/ml

Product Form: Liquid

Formulation: Supplied in 10mM Phosphate Buffered Saline with 0.05% BSA and 0.05% Sodium Azide.

Storage: Shipped at 4°C. Upon delivery aliquot and store at -20°C. Avoid freeze / thaw cycles.

General Notes: This monoclonal antibody is also available in a different formulation without BSA and

Sodium Azide - Anti-Growth Hormone Antibody [GH/4886R] - BSA and Azide free

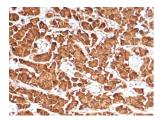
(A278579).

Disclaimer: This product is for research use only. It is not intended for diagnostic or therapeutic use.




## **Anti-Growth Hormone Antibody [GH/4886R] (A277991)**

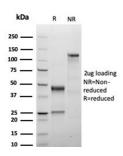
## Images:



Immunohistochemical analysis of formalin-fixed, paraffin-embedded human pituitary tissue using Anti-Growth Hormone Antibody [GH/4886R].



Negative Tissue Control: Immunohistochemical analysis of formalin-fixed, paraffin-embedded human brain using Anti-Growth Hormone Antibody [GH/4886R] at  $2\mu g/ml$  in PBS for 30 minutes at room temperature.



SDS-PAGE analysis of Anti-Growth Hormone Antibody [GH/4886R] under non-reduced and reduced conditions; showing intact IgG and intact heavy and light chains, respectively. SDS-PAGE analysis confirms the integrity and purity of the antibody.