

Synthetic Nanodisc Human Cannabinoid Receptor I Protein (A318475)

Specifications:

Name: Synthetic Nanodisc Human Cannabinoid Receptor I Protein

Description: Synthetic nanodiscs offer a stable and biologically relevant environment that closely mimics

cell membranes and enables full-length transmembrane human Cannabinoid Receptor I

protein to be purified and analysed in vitro.

Applications: ELISA, SDS-PAGE

Expression System: HEK293 cells

Nature: Synthetic

Protein Species: Human

Protein Length: Full length protein.

Molecular Weight: Full length human Cannabinoid Receptor I protein has a MW of 52.7 kDa.

Conjugate: Unconjugated

Product Form: Lyophilized

Concentration: Reconstitution dependent.

Formulation: Lyophilized from nanodisc solubilization buffer (20mM Tris-HCl, 150mM NaCl, pH 8.0).

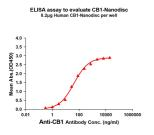
Normally 5%-8% Trehalose is added as a protectant before lyophilization.

Storage: Shipped at 4°C. Lyophilized: Store at -20°C to -80°C. Reconstituted: Aliquot and store at

-80°C. Product is stable for one year. Avoid freeze/thaw cycles.

Disclaimer: This product is for research use only. It is not intended for diagnostic or therapeutic use.

Images:




ELISA plates were pre-coated with Synthetic Nanodisc Human Cannabinoid Receptor I Protein (A318475) (0.2 μg/well). Serial diluted Anti-Cannabinoid Receptor I Antibody [DM144] - Azide free (A318564) solutions were added, washed, and incubated with secondary antibody before ELISA reading. From this data, the EC50 for Anti-CB1 Monoclonal Antibody binding with CB1-Nanodisc is 41.62 μg/ml.



Synthetic Nanodisc Human Cannabinoid Receptor I Protein (A318475)

Images continued:



Synthetic Nanodisc Human Cannabinoid Receptor I Protein (A318475) on SDS-PAGE under reducing conditions.

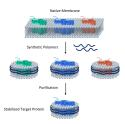


Diagram showing how synthetic nanodiscs containing full-length multi-pass transmembrane proteins in a phospholipid bilayer are generated from native cell membranes.