

Icrucumab Biosimilar - Anti-VEGF Receptor 1 Antibody - BSA and Azide free (A318839)

Specifications:

Name: Icrucumab Biosimilar - Anti-VEGF Receptor 1 Antibody - BSA and Azide free

Description: Recombinant human monoclonal antibody to VEGF Receptor 1.

Applications: ELISA, Flow Cytometry

Recommended Dilutions: ELISA: 1:5,000-10,000, Flow Cytometry: 1:100

Reactivity: Human

Host: Human

Clonality: Monoclonal

Isotype: IgG1

Conjugate: Unconjugated

Purification: Affinity chromatography.

Concentration: Reconstitution dependent.

Product Form: Lyophilized

Reconstitution: Reconstitute with distilled sterile water.

Formulation: Lyophilized from sterile Phosphate Buffered Saline, pH 7.4. Normally 5%-8% Trehalose is

added as a protectant before lyophilization.

Storage: Shipped at 4°C. Lyophilized: Store at -20°C to -80°C. Reconstituted: Aliquot and store at

-80°C. Product is stable for one year. Avoid freeze/thaw cycles.

General Notes: Prior to reconstitution, centrifuge the vial at 5,000g for 3-5 minutes at room temperature.

Reconstitute with appropriate volume of distilled sterile water to bring product to 1mg/ml concentration. After addition of distilled sterile water, mix by gentle tapping. Note: It is not


recommended to vortex or vigorously pipette the sample.

Disclaimer: This product is for research use only. It is not intended for diagnostic or therapeutic use.




Icrucumab Biosimilar - Anti-VEGF Receptor 1 Antibody - BSA and Azide free (A318839)

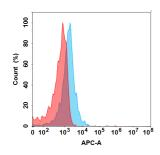
Images:



ELISA plates were pre-coated with Recombinant Human VEGF Receptor 1 Protein (6×His Tag) (A318038) at 2 μg/ml (100 μl/well) which can bind Icrucumab Biosimilar - Anti-VEGF Receptor 1 Antibody - BSA and Azide free (A318839) in a linear range of 0.92-234.38 ng/ml.



ELISA plates were pre-coated with Recombinant Human VEGF Receptor 1 Protein (Fc Tag) (A317892) at 2 μ g/ml (100 μ l/well) which can bind Icrucumab Biosimilar - Anti-VEGF Receptor 1 Antibody - BSA and Azide free (A318839) in a linear range of 3.66-234.38 ng/ml. In order to specifically detect Icrucumab Biosimilar - Anti-VEGF Receptor 1 Antibody - BSA and Azide free (A318839), Mouse Anti-Human Fab Antibody was used as detection antibody.



Flow cytometry analysis of 1µg/ml of Icrucumab Biosimilar - Anti-VEGF Receptor 1 Antibody - BSA and Azide free (A318839) on Expi293 cells transfected with Human FLT1 protein (Blue histogram) or Expi293 transfected with irrelevant protein (Red histogram).