

Anti-Claudin 6 Antibody [DS-9606a] - Low endotoxin, Azide free (A323967)

Specifications:

Name: Anti-Claudin 6 Antibody [DS-9606a] - Low endotoxin, Azide free

Description: Recombinant human monoclonal [DS-9606a] antibody to Claudin 6.

Applications: ELISA, FACS, Functional Assay, In Vivo

Reactivity: Human

Host: Human

Clonality: Monoclonal

Clone ID: DS-9606a

Isotype: IgG1

Light Chains: kappa

Conjugate: Unconjugated

Purification: Protein A affinity chromatography.

Concentration: Reconstitution dependent.

Molecular Weight: This antibody has a predicted MW of 145.84 kDa.

Purity: > 95% (by SDS-PAGE and SEC-HPLC).

Product Form: Lyophilized

Reconstitution: Reconstitute with 100µl of sterile double-distilled water to bring antibody to 1mg/ml

concentration. Gently shake to solubilize completely. Do not vortex!

Formulation: Lyophilized from 25mM Histadine, pH 6.2, with 8% Sucrose and 0.01% Tween80.

Storage: Shipped at 4°C. Lyophilized: Store at -20°C to -80°C. Reconstituted: Aliquot and store at


-80°C. Product is stable for one year. Avoid freeze/thaw cycles.

Disclaimer: This product is for research use only. It is not intended for diagnostic or therapeutic use.




Anti-Claudin 6 Antibody [DS-9606a] - Low endotoxin, Azide free (A323967)

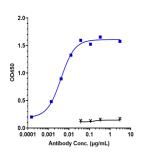
Images:



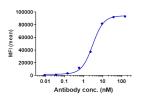
SDS-PAGE analysis of Anti-Claudin 6 Antibody [DS-9606a] - Low endotoxin, Azide free (A323967) under reducing (R) conditions confirms that the purity of this antibody is greater than 95%.



SEC-HPLC analysis of Anti-Claudin 6 Antibody [DS-9606a] - Low endotoxin, Azide free (A323967) confirms that the purity of this antibody is 99.37%.



Immobilized recombinant human CLDN6 VLP protein at 2 μ g/ml is bound by Anti-Claudin 6 Antibody [DS-9606a] - Low endotoxin, Azide free (A323967). EC50 = 0.00407 μ g/ml.



Human CLDN6 CHO cells were stained with Anti-Claudin 6 Antibody [DS-9606a] - Low endotoxin, Azide free (A323967) and negative control protein respectively, washed and then followed by PE and analyzed with FACS, EC50 = 3.036 nM.