

Anti-DLK-1 Antibody [LIV-1205] - Low endotoxin, Azide free (A323997)


Specifications:

Name:	Anti-DLK-1 Antibody [LIV-1205] - Low endotoxin, Azide free
Description:	Recombinant human monoclonal [LIV-1205] antibody to DLK-1.
Applications:	ELISA, FACS, Functional Assay, In Vivo
Reactivity:	Human, Mouse, Cynomolgus Macaque
Host:	Human
Clonality:	Monoclonal
Clone ID:	LIV-1205
Isotype:	lgG1
Light Chains:	kappa
Conjugate:	Unconjugated
Purification:	Protein A affinity chromatography.
Concentration:	Reconstitution dependent.
Molecular Weight:	This antibody has a predicted MW of 150 kDa.
Purity:	> 95% (by SDS-PAGE and SEC-HPLC).
Product Form:	Lyophilized
Reconstitution:	Reconstitute with 100µl of sterile double-distilled water to bring antibody to 1mg/ml concentration. Gently shake to solubilize completely. Do not vortex!
Formulation:	Lyophilized from 25mM Histadine, pH 6.2, with 8% Sucrose and 0.01% Tween80.
Storage:	Shipped at 4°C. Lyophilized: Store at -20°C to -80°C. Reconstituted: Aliquot and store at -80°C. Product is stable for one year. Avoid freeze/thaw cycles.
Disclaimer:	This product is for research use only. It is not intended for diagnostic or therapeutic use.


antibodies

Anti-DLK-1 Antibody [LIV-1205] - Low endotoxin, Azide free (A323997)

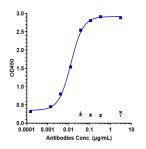
Images:



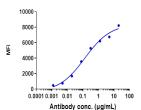
SDS-PAGE analysis of Anti-DLK-1 Antibody [LIV-1205] - Low endotoxin, Azide free (A323997) under reducing (R) conditions confirms that the purity of this antibody is greater than 95%.



SEC-HPLC analysis of Anti-DLK-1 Antibody [LIV-1205] - Low endotoxin, Azide free (A323997) confirms that the purity of this antibody is greater than 95%.



Immobilized recombinant human DLK1.1 protein (His tag) at 2 μ g/ml is bound by Anti-DLK-1 Antibody [LIV-1205] - Low endotoxin, Azide free (A323997). EC50 = 0.01281 μ g/ml.



Human DLK1 HEK293 cells were stained with Anti-DLK-1 Antibody [LIV-1205] - Low endotoxin, Azide free (A323997) and negative control protein respectively, washed and then followed by PE and analyzed with FACS, EC50 = $0.1334 \mu g/ml$.