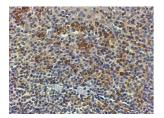


Anti-MYD88 Antibody (A82548)

Specifications:

Name:	Anti-MYD88 Antibody
Description:	Goat polyclonal antibody to MYD88.
Applications:	ELISA, WB, IHC, EIA
Reactivity:	Human
Immunogen:	Synthetic peptide corresponding to Human MYD88 (internal region).
Sequence:	C-IKYKAMKKEFP
Host:	Goat
Clonality:	Polyclonal
lsotype:	lgG
Conjugate:	Unconjugated
Purification:	Purified from goat serum by ammonium sulphate precipitation followed by antigen affinity chromatography using the immunizing peptide.
Concentration:	100 μg at 0.5 mg/ml.
Product Form:	Liquid
Formulation:	Supplied in Tris Buffered Saline, pH 7.30, with 0.02% Sodium Azide and 0.5% BSA.
Storage:	Shipped at 4°C. Upon delivery aliquot and store at -20°C. Avoid freeze / thaw cycles.
Disclaimer:	This product is for research use only. It is not intended for diagnostic or therapeutic use.

Images:

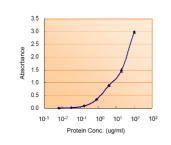


Anti-MYD88 Antibody (A82548) (4 μ g/ml) staining of paraffin embedded Human Tonsil. Steamed antigen retrieval with Tris/EDTA buffer pH 9, HRP-staining. These results could not been obtained after antigen retireval at pH6 with this batch of antibody.


antibodies

Anti-MYD88 Antibody (A82548)

Images continued:



Anti-MYD88 Antibody (A82548) (5μ g/ml) as the reporter with the capture rabbit antibody (5μ g/ml).



Anti-MYD88 Antibody (A82548) staining (0.2µg/ml) of Human Thymus lysate (RIPA buffer, 35µg total protein per lane). Primary incubated for 1 hour. Detected by chemiluminescence.