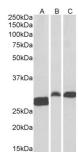


## Anti-APRIL Antibody (A83503)

### Specifications:

Name:	Anti-APRIL Antibody
Description:	Goat polyclonal antibody to APRIL.
Applications:	ELISA, WB, IHC
Reactivity:	Human, Mouse, Rat, Porcine
Immunogen:	Synthetic peptide corresponding to Human ANP32B (C terminal).
Sequence:	C-KRKRETDDEGEDD
Host:	Goat
Clonality:	Polyclonal
lsotype:	lgG
Conjugate:	Unconjugated
Purification:	Purified from goat serum by ammonium sulphate precipitation followed by antigen affinity chromatography using the immunizing peptide.
Concentration:	100 μg at 0.5 mg/ml.
Product Form:	Liquid
Formulation:	Supplied in Tris Buffered Saline, pH 7.30, with 0.02% Sodium Azide and 0.5% BSA.
Storage:	Shipped at 4°C. Upon delivery aliquot and store at -20°C. Avoid freeze / thaw cycles.
Disclaimer:	This product is for research use only. It is not intended for diagnostic or therapeutic use.

### Images:

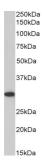


Anti-ANP32B Antibody (A83503) (0.1µg/ml) staining of Human Tonsil (A) and Rat (B) and Pig (C) Spleen lysate (35µg protein in RIPA buffer). Primary incubation was 1 hour. Detected by chemiluminescence.

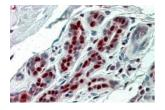
# antibodies

## Anti-APRIL Antibody (A83503)

#### Images continued:



Anti-ANP32B Antibody (A83503) (0.1µg/ml) staining of NIH3T3 cell lysate (35µg protein in RIPA buffer). Primary incubation was 1 hour. Detected by chemiluminescence.



Anti-ANP32B Antibody (A83503) (3.8µg/ml) staining of paraffin embedded Human Breast. Steamed antigen retrieval with citrate buffer pH 6, AP-staining.