

Anti-CYP26B1 Antibody (A84266)

Specifications:

Name: Anti-CYP26B1 Antibody

Description: Goat polyclonal antibody to CYP26B1.

Applications: ELISA, IHC

Reactivity: Human, Mouse

Immunogen: Synthetic peptide corresponding to Human CYP26B1 (internal region).

Sequence: C-SQARSEDKDGRFH

Host: Goat

Clonality: Polyclonal

Isotype: IgG

Conjugate: Unconjugated

Purification: Purified from goat serum by ammonium sulphate precipitation followed by antigen affinity

chromatography using the immunizing peptide.

Concentration: 100 µg at 0.5 mg/ml.

Product Form: Liquid

Formulation: Supplied in Tris Buffered Saline, pH 7.30, with 0.02% Sodium Azide and 0.5% BSA.

Storage: Shipped at 4°C. Upon delivery aliquot and store at -20°C. Avoid freeze / thaw cycles.

Disclaimer: This product is for research use only. It is not intended for diagnostic or therapeutic use.

Images:

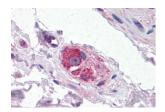


Anti-CYP26B1 Antibody (A84266) ($4\mu g/mI$) staining of paraffin embedded Human Cerebellum. Steamed antigen retrieval with Tris/EDTA buffer pH 9, HRP-staining.

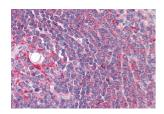


Anti-CYP26B1 Antibody (A84266)

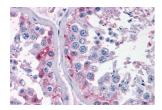
Images continued:



Anti-CYP26B1 Antibody (A84266) (3.75μg/ml) staining of paraffin embedded Human Small Intestine. Steamed antigen retrieval with citrate buffer pH 6, AP-staining.



Anti-CYP26B1 Antibody (A84266) (3.75µg/ml) staining of paraffin embedded Human Spleen. Steamed antigen retrieval with citrate buffer pH 6, AP-staining.



Anti-CYP26B1 Antibody (A84266) (3.75µg/ml) staining of paraffin embedded Human Testis. Steamed antigen retrieval with citrate buffer pH 6, AP-staining.