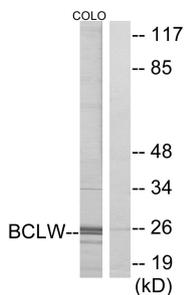


Anti-BCLW Antibody (A96415)

Specifications:

Name:	Anti-BCLW Antibody
Description:	Rabbit polyclonal antibody to BCLW.
Applications:	WB, IF, ELISA
Recommended Dilutions:	WB: 1:500-1:1000, IF: 1:100-1:500, ELISA: 1:10000
Reactivity:	Human, Mouse, Rat
Immunogen:	Synthetic peptide derived from human BCLW (amino acids 131-180).
Host:	Rabbit
Clonality:	Polyclonal
Isotype:	IgG
Conjugate:	Unconjugated
Purification:	Purified from rabbit serum by antigen affinity chromatography using the immunizing peptide.
Molecular Weight:	20kDa
Product Form:	Liquid
Formulation:	Supplied in Phosphate Buffered Saline (without Mg ²⁺ and Ca ²⁺), pH 7.4, with 150mM NaCl, 0.02% Sodium Azide, and 50% Glycerol.
Storage:	Shipped at 4°C. Upon delivery aliquot and store at -20°C. Avoid freeze / thaw cycles.
Disclaimer:	This product is for research use only. It is not intended for diagnostic or therapeutic use.

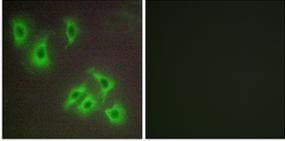
Images:




Western blot analysis of lysates from COLO cells using Anti-BCLW Antibody. The right hand lane represents a negative control, where the antibody is blocked by the immunising peptide.

Anti-BCLW Antibody (A96415)

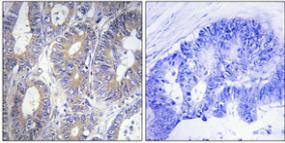
Images continued:



Immunofluorescence analysis of HepG2 cells using Anti-BCLW Antibody. The right hand panel represents a negative control, where the antibody was pre-incubated with the immunising peptide.



Western blot analysis of various cells using Anti-BCLW Antibody.



Immunohistochemical analysis of paraffin-embedded human colon cancer using Anti-BCLW Antibody 1:100 (4°C overnight). The right hand panel represents a negative control, where the antibody was pre-incubated with the immunising peptide.