

Anti-FGF12 Antibody (A97545)

Specifications:

Name: Anti-FGF12 Antibody

Description: Rabbit polyclonal antibody to FGF12.

Applications: WB, ELISA

Recommended Dilutions: WB: 1:500-1:1000, ELISA: 1:10000

Reactivity: Human, Mouse, Rat

Immunogen: Synthetic peptide derived from the Internal region of human FGF12 (amino acids 31-80).

Host: Rabbit

Clonality: Polyclonal

Isotype: IgG

Conjugate: Unconjugated

Purification: The antibody was affinity-purified from rabbit antiserum by affinity-chromatography using

peptide.

Molecular Weight: 27kDa

Product Form: Liquid


Formulation: Supplied in Phosphate Buffered Saline (without Mg2+ and Ca2+), pH 7.4, with 150mM

NaCl, 0.02% Sodium Azide, and 50% Glycerol.

Storage: Shipped at 4°C. Upon delivery aliquot and store at -20°C. Avoid freeze / thaw cycles.

Disclaimer: This product is for research use only. It is not intended for diagnostic or therapeutic use.

Images:

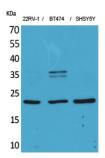


Western blot analysis of lysate from 22RV 1 cells using Anti-FGF12 Antibody.



Anti-FGF12 Antibody (A97545)

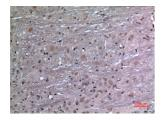
Images continued:



Western blot analysis of 22RV BT474, SHSY5Y cells using Anti-FGF12 Antibody.



Immunohistochemical analysis of paraffin-embedded rat brain using Anti-FGF12 Antibody.



Immunohistochemical analysis of paraffin-embedded rat brain using Anti-FGF12 Antibody.