

Anti-CLEC4A Antibody (A99306)

Specifications:

Name: Anti-CLEC4A Antibody

Description: Rabbit polyclonal antibody to CLEC4A.

Applications: WB, IHC, ELISA

Recommended Dilutions: WB: 1:500-1:2000, IHC-P: 1:50-1:300, ELISA: 1:10000

Reactivity: Human

Immunogen: Synthetic peptide derived from the C-terminal region of human CLEC4A (amino acids

161-210).

Host: Rabbit

Clonality: Polyclonal

Isotype: IgG

Conjugate: Unconjugated

Purification: The antibody was affinity-purified from rabbit antiserum by affinity-chromatography using

epitope-specific peptide.

Molecular Weight: 27kDa

Product Form: Liquid

Formulation: Supplied in Phosphate Buffered Saline (without Mg2+ and Ca2+), pH 7.4, with 150mM

NaCl, 0.02% Sodium Azide, and 50% Glycerol.

Storage: Shipped at 4°C. Upon delivery aliquot and store at -20°C. Avoid freeze / thaw cycles.

Disclaimer: This product is for research use only. It is not intended for diagnostic or therapeutic use.

Images:

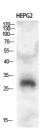
Western blot analysis of extracts from HepG2 cells using Anti-CLEC4A Antibody.



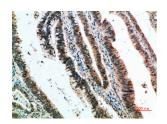


Anti-CLEC4A Antibody (A99306)

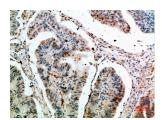
Images continued:



Western blot analysis of HEPG2 cells using Anti-CLEC4A Antibody.



Immunohistochemical analysis of paraffin-embedded human colon cancer using Anti-CLEC4A Antibody.



Immunohistochemical analysis of paraffin-embedded human colon cancer using Anti-CLEC4A Antibody.