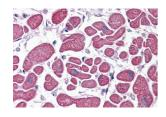


## Anti-PDE4D Antibody (A82469)

### Specifications:

Name:	Anti-PDE4D Antibody
Description:	Goat polyclonal antibody to PDE4D.
Applications:	ELISA, WB, IHC, EIA
Reactivity:	Human
Immunogen:	Synthetic peptide corresponding to Human PDE4D (C terminal).
Sequence:	QPEACVIDDRSPDT
Host:	Goat
Clonality:	Polyclonal
lsotype:	lgG
Conjugate:	Unconjugated
Purification:	Purified from goat serum by ammonium sulphate precipitation followed by antigen affinity chromatography using the immunizing peptide.
Concentration:	100 μg at 0.5 mg/ml.
Product Form:	Liquid
Formulation:	Supplied in Tris Buffered Saline, pH 7.30, with 0.02% Sodium Azide and 0.5% BSA.
Storage:	Shipped at 4°C. Upon delivery aliquot and store at -20°C. Avoid freeze / thaw cycles.
Disclaimer:	This product is for research use only. It is not intended for diagnostic or therapeutic use.

#### Images:




Anti-PDE4D Antibody (A82469) ( $5\mu$ g/ml) staining of paraffin embedded Human Heart. Steamed antigen retrieval with citrate buffer pH 6, AP-staining.

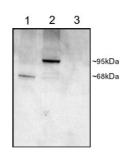
# antibodies

## Anti-PDE4D Antibody (A82469)

Images continued:



Anti-PDE4D Antibody (A82469) (5µg/ml) staining of paraffin embedded Human Skeletal Muscle. Steamed antigen retrieval with citrate buffer pH 6, AP-staining.



Anti-PDE4D Antibody (A82469) staining (1µg/ml) of COS cell lysates (25µg protein): transfected with Human PDE4D1 (1), transfected with Human PDE4D3 (2), untransfected (3). Primary incubation was 1 hour. Detected by chemiluminescence.