

## **Anti-DLGAP5 Antibody (A100581)**

### Specifications:

Name: Anti-DLGAP5 Antibody

Description: Rabbit polyclonal antibody to DLGAP5.

Applications: WB, ELISA

Recommended Dilutions: WB: 1:500-1:1000, ELISA: 1:40000

Reactivity: Human

Immunogen: Synthetic peptide derived from human DLGAP5 (amino acids 791-840).

Host: Rabbit

Clonality: Polyclonal

Isotype: IgG

Conjugate: Unconjugated

Purification: Purified from rabbit serum by antigen affinity chromatography using the immunizing peptide.

Molecular Weight: 95kDa

Product Form: Liquid


Formulation: Supplied in Phosphate Buffered Saline (without Mg2+ and Ca2+), pH 7.4, with 150mM

NaCl, 0.02% Sodium Azide, and 50% Glycerol.

Storage: Shipped at 4°C. Upon delivery aliquot and store at -20°C. Avoid freeze / thaw cycles.

Disclaimer: This product is for research use only. It is not intended for diagnostic or therapeutic use.

#### Images:

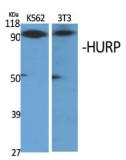


Western blot analysis of lysates from A549, 293, and HUVEC cells using Anti-DLGAP5 Antibody. The right hand lane represents a negative control, where the antibody is blocked by the immunising peptide.




# **Anti-DLGAP5 Antibody (A100581)**

## Images continued:



Western blot analysis of various cells using Anti-DLGAP5 Antibody.



Western blot analysis of A549 cells using Anti-DLGAP5 Antibody.