

Anti-ALDH1A1 Antibody [ALDH1A1/1381] (A248522)

Specifications:

Name: Anti-ALDH1A1 Antibody [ALDH1A1/1381]

Description: Mouse monoclonal [ALDH1A1/1381] antibody to ALDH1A1.

Applications: WB, IHC-P

Recommended Dilutions: WB: 1-2 μg/ml, IHC-P: 1-2 μg/ml

Reactivity: Human

Immunogen: Recombinant fragment, around amino acids 315-434, of human ALDH1A1 protein. The

exact sequence is proprietary.

Host: Mouse

Clonality: Monoclonal

Clone ID: ALDH1A1/1381

Isotype: IgG1

Light Chains: kappa

Conjugate: Unconjugated

Purification: Protein A/G chromatography.

Concentration: 200 µg/ml

Product Form: Liquid

Formulation: Supplied in 10mM Phosphate Buffered Saline with 0.05% BSA and 0.05% Sodium Azide.

Storage: Shipped at 4°C. Upon delivery aliquot and store at -20°C. Avoid freeze / thaw cycles.

General Notes: This monoclonal antibody is also available in a different formulation without BSA and

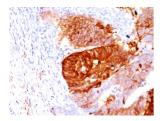
Sodium Azide - Anti-ALDH1A1 Antibody [ALDH1A1/1381] - BSA and Azide free (A251704).

Disclaimer: This product is for research use only. It is not intended for diagnostic or therapeutic use.

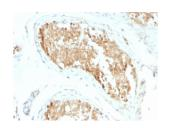


Anti-ALDH1A1 Antibody [ALDH1A1/1381] (A248522)


Images:




Immunohistochemical analysis of formalin-fixed, paraffin-embedded human colon carcinoma using Anti-ALDH1A1 Antibody [ALDH1A1/1381].



Immunohistochemical analysis of formalin-fixed, paraffin-embedded human testicular carcinoma using Anti-ALDH1A1 Antibody [ALDH1A1/1381].



Western blot analysis of K562 cell and lung tissue lysates using Anti-ALDH1A1 Antibody [ALDH1A1/1381].



Western blot analysis of human liver tissue lysate using Anti-ALDH1A1 Antibody [ALDH1A1/1381].