antibodies

Anti-GCLM Antibody [CPTC-GCLM-1] (A248735)

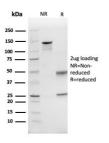
Specifications:

Name:	Anti-GCLM Antibody [CPTC-GCLM-1]
Description:	Mouse monoclonal [CPTC-GCLM-1] antibody to GCLM.
Applications:	WB, IHC-P
Recommended Dilutions:	WB: 1-2 μg/ml, IHC-P: 1-2 μg/ml
Reactivity:	Human
Immunogen:	Recombinant full-length human GCLM protein.
Host:	Mouse
Clonality:	Monoclonal
Clone ID:	CPTC-GCLM-1
lsotype:	lgG2a
Light Chains:	kappa
Conjugate:	Unconjugated
Purification:	Protein A/G chromatography.
Concentration:	200 μg/ml
Product Form:	Liquid
Formulation:	Supplied in 10mM Phosphate Buffered Saline with 0.05% BSA and 0.05% Sodium Azide.
Storage:	Shipped at 4°C. Upon delivery aliquot and store at -20°C. Avoid freeze / thaw cycles.
General Notes:	This monoclonal antibody is also available in a different formulation without BSA and Sodium Azide - Anti-GCLM Antibody [CPTC-GCLM-1] - BSA and Azide free (A251917).
Disclaimer:	This product is for research use only. It is not intended for diagnostic or therapeutic use.

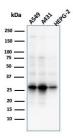
antibodies

Anti-GCLM Antibody [CPTC-GCLM-1] (A248735)

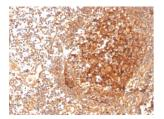
Images:




SDS-PAGE analysis of Anti-GCLM Antibody [CPTC-GCLM-1] under non-reduced and reduced conditions; showing intact IgG and intact heavy and light chains, respectively. SDS-PAGE analysis confirms the integrity and purity of the antibody.



Western blot analysis of A549, A431, and HepG2 cell lysates using Anti-GCLM Antibody [CPTC-GCLM-1].



Immunohistochemical analysis of formalin-fixed, paraffin-embedded human tonsil using Anti-GCLM Antibody [CPTC-GCLM-1].



Immunohistochemical analysis of formalin-fixed, paraffin-embedded human tonsil using Anti-GCLM Antibody [CPTC-GCLM-1].