

## Anti-CD73 Antibody [NT5E/2545] (A249538)

## Specifications:

Name: Anti-CD73 Antibody [NT5E/2545]

Description: Mouse monoclonal [NT5E/2545] antibody to CD73.

Applications: ELISA, WB, Flow Cytometry, IF, IHC-P

Recommended Dilutions: WB: 1-2 μg/ml, Flow Cytometry: 1-2 μg/million cells, IF: 1-2 μg/ml, IHC-P: 1-2 μg/ml

Reactivity: Human

Immunogen: Recombinant full-length human NT5E protein.

Host: Mouse

Clonality: Monoclonal

Clone ID: NT5E/2545

Isotype: IgG1

Light Chains: kappa

Conjugate: Unconjugated

Purification: Protein A/G chromatography.

Concentration: 200 μg/ml

Product Form: Liquid

Formulation: Supplied in 10mM Phosphate Buffered Saline with 0.05% BSA and 0.05% Sodium Azide.

Storage: Shipped at 4°C. Upon delivery aliquot and store at -20°C. Avoid freeze / thaw cycles.

General Notes: This monoclonal antibody is also available in a different formulation without BSA and

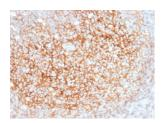
Sodium Azide - Anti-CD73 Antibody [NT5E/2545] - BSA and Azide free (A252718).

Disclaimer: This product is for research use only. It is not intended for diagnostic or therapeutic use.

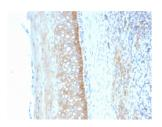


## Anti-CD73 Antibody [NT5E/2545] (A249538)

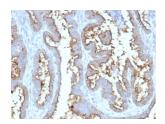
## Images:



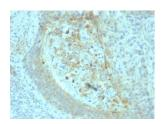
Immunohistochemical analysis of formalin-fixed, paraffin-embedded human tonsil using Anti-CD73 Antibody [NT5E/2545].



Immunohistochemical analysis of formalin-fixed, paraffin-embedded human tonsil using Anti-CD73 Antibody [NT5E/2545].



Immunohistochemical analysis of formalin-fixed, paraffin-embedded human prostate carcinoma using Anti-CD73 Antibody [NT5E/2545].



Immunohistochemical analysis of formalin-fixed, paraffin-embedded human pancreatic carcinoma using Anti-CD73 Antibody [NT5E/2545].