

## Anti-Cytochrome C Antibody [CYCS/1010] (A249646)

## Specifications:

Name: Anti-Cytochrome C Antibody [CYCS/1010]

Description: Mouse monoclonal [CYCS/1010] antibody to Cytochrome C.

Applications: WB, IHC-P

Recommended Dilutions: WB: 1-2 μg/ml, IHC-P: 0.25-0.5 μg/ml

Reactivity: Human, Rat

Immunogen: Recombinant full-length human CYCS protein.

Host: Mouse

Clonality: Monoclonal

Clone ID: CYCS/1010

Isotype: IgG2b

Light Chains: kappa

Conjugate: Unconjugated

Purification: Protein A/G chromatography.

Concentration: 200 μg/ml

Product Form: Liquid

Formulation: Supplied in 10mM Phosphate Buffered Saline with 0.05% BSA and 0.05% Sodium Azide.

Storage: Shipped at 4°C. Upon delivery aliquot and store at -20°C. Avoid freeze / thaw cycles.

General Notes: This monoclonal antibody is also available in a different formulation without BSA and

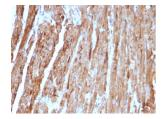
Sodium Azide - Anti-Cytochrome C Antibody [CYCS/1010] - BSA and Azide free (A252826).

Disclaimer: This product is for research use only. It is not intended for diagnostic or therapeutic use.

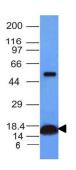


## Anti-Cytochrome C Antibody [CYCS/1010] (A249646)

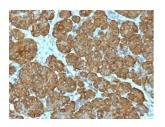
## Images:



Immunohistochemical analysis of formalin-fixed, paraffin-embedded human heart using Anti-Cytochrome C Antibody [CYCS/1010].



Western blot analysis of human heart tissue lysate using Anti-Cytochrome C Antibody [CYCS/1010].



Immunohistochemical analysis of formalin-fixed, paraffin-embedded human pancreas using Anti-Cytochrome C Antibody [CYCS/1010].



Western blot analysis of human heart tissue lysate using Anti-Cytochrome C Antibody [CYCS/1010].