

Anti-beta 2 Microglobulin Antibody [rB2M/961] (A249753)

Specifications:

Name: Anti-beta 2 Microglobulin Antibody [rB2M/961]

Description: Recombinant mouse monoclonal [rB2M/961] antibody to beta 2 Microglobulin.

Specificity: This antibody recognizes a protein of 12kDa, identified as beta-2 microglobulin. Major

histocompatibility complex (MHC) class 1 molecules bind to antigens for presentation on the surface of cells. The proteasome is responsible for producing these antigens from the components of foreign pathogens. MHC class 1 molecules consist of an alpha heavy chain that contains three subdomains (alpha1, alpha2, alpha3) and a non-covalent associating light chain, known as beta-2-Microglobulin. Beta-2-Microglobulin associates with the alpha3 subdomain of the alpha heavy chain and forms an immunoglobulin domain-like structure that mediates proper folding and expression of MHC class 1 molecules. The alpha1 and alpha2 domains of the alpha heavy chain form the peptide antigen-binding cleft. Mutations in the beta-2-Microglobulin gene can enhance the progression of malignant melanoma

phenotypes.

Applications: Flow Cytometry, IF, WB, IHC-P

Recommended Dilutions: Flow Cytometry: 1-2 μg/million cells, IF: 1-2 μg/ml, WB: 1-2 μg/ml, IHC-P: 1-2 μg/ml

Reactivity: Human, Non-Human Primates

Immunogen: Recombinant full-length human B2M protein.

Host: Mouse

Clonality: Monoclonal

Clone ID: rB2M/961

Isotype: IgG2b

Light Chains: kappa

Conjugate: Unconjugated

Purification: Protein A/G chromatography.

Concentration: 200 µg/ml

Product Form: Liquid

Formulation: Supplied in 10mM Phosphate Buffered Saline with 0.05% BSA and 0.05% Sodium Azide.

Storage: Shipped at 4°C. Upon delivery aliquot and store at -20°C. Avoid freeze / thaw cycles.



Anti-beta 2 Microglobulin Antibody [rB2M/961] (A249753)

Specifications continued:

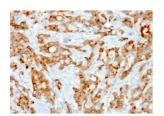
General Notes: This monoclonal antibody is also available in a different formulation without BSA and

Sodium Azide - Anti-beta 2 Microglobulin Antibody [rB2M/961] - BSA and Azide free

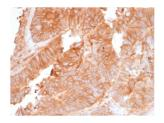
(A252933).

Disclaimer: This product is for research use only. It is not intended for diagnostic or therapeutic use.

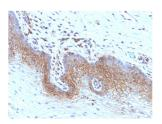
Images:



Immunohistochemical analysis of formalin-fixed, paraffin-embedded human lung carcinoma using Anti-beta 2 Microglobulin Antibody [rB2M/961].



Immunohistochemical analysis of formalin-fixed, paraffin-embedded human colon carcinoma using Anti-beta 2 Microglobulin Antibody [rB2M/961].



Immunohistochemical analysis of formalin-fixed, paraffin-embedded human cervical carcinoma using Anti-beta 2 Microglobulin Antibody [rB2M/961].



Western blot analysis of human kidney tissue lysate using Anti-beta 2 Microglobulin Antibody [rB2M/961].