

# Anti-CD163 Antibody [M130/2164] (A250606)

### Specifications:

Name: Anti-CD163 Antibody [M130/2164]

Description: Mouse monoclonal [M130/2164] antibody to CD163.

Specificity: This antibody recognizes a protein of 140kDa, identified as CD163. It has been identified as

an acute phase-regulated transmembrane protein whose function is to mediate the endocytosis of haptoglobin-hemoglobin complexes. This receptor is expressed on the surface of monocytes with low expression and on tissue macrophages, histiocytes with high expression. Staining with anti-CD163 has been helpful to distinguish synovial macrophages

from synovial intimal fibroblasts in rheumatoid arthritis, where its specificity for

macrophages was found to be superior to that of anti-CD68. Increased levels of CD163 were also detected in patients with microbial infections and myelomonocytic leukemias.

Anti-CD163 is of considerable value for selective identification of monocytes and macrophages at a certain stage of differentiation and is suitable for diagnosing

myelomonocytic or monocytic leukaemia and neoplasms of true histiocytic origin. CD163 is positive in skin (histiocytes), gut, Kupffer cells, a few alveolar macrophages, macrophages

in the placenta, and in macrophages in inflamed tissues including tumor tissue.

Applications: ELISA, IHC-P

Recommended Dilutions: IHC-P: 1-2 μg/ml

Reactivity: Human

Immunogen: Recombinant fragment, around amino acids 43-196, of human CD163 protein. The exact

sequence is proprietary.

Host: Mouse

Clonality: Monoclonal

Clone ID: M130/2164

Isotype: IgG2b

Light Chains: kappa

Conjugate: Unconjugated

Purification: Protein A/G chromatography.

Concentration: 200 µg/ml

Product Form: Liquid

Formulation: Supplied in 10mM Phosphate Buffered Saline with 0.05% BSA and 0.05% Sodium Azide.



## Anti-CD163 Antibody [M130/2164] (A250606)

## Specifications continued:

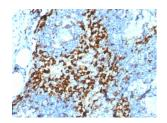
Storage: Shipped at 4°C. Upon delivery aliquot and store at -20°C. Avoid freeze / thaw cycles.

General Notes: This monoclonal antibody is also available in a different formulation without BSA and

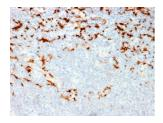
Sodium Azide - Anti-CD163 Antibody [M130/2164] - BSA and Azide free (A253786).

Disclaimer: This product is for research use only. It is not intended for diagnostic or therapeutic use.

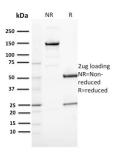
### Images:



Immunohistochemical analysis of formalin-fixed, paraffin-embedded human lymph node using Anti-CD163 Antibody [M130/2164].



Immunohistochemical analysis of formalin-fixed, paraffin-embedded human lymph node in colon using Anti-CD163 Antibody [M130/2164].

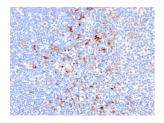


SDS-PAGE analysis of Anti-CD163 Antibody [M130/2164] under non-reduced and reduced conditions; showing intact IgG and intact heavy and light chains, respectively. SDS-PAGE analysis confirms the integrity and purity of the antibody.



# Anti-CD163 Antibody [M130/2164] (A250606)

## Images continued:



Immunohistochemical analysis of formalin-fixed, paraffin-embedded human tonsil using Anti-CD163 Antibody [M130/2164].