

## Anti-Placental Alkaline Phosphatase Antibody [ALPP/2899R] - BSA and Azide free (A251827)

## Specifications:

Name: Anti-Placental Alkaline Phosphatase Antibody [ALPP/2899R] - BSA and Azide free

Description: Recombinant rabbit monoclonal [ALPP/2899R] antibody to Placental Alkaline Phosphatase.

Specificity: This antibody is highly specific for PLAP and shows no cross-reaction with other isozymes

of alkaline phosphatase.

Applications: WB, IHC-P

Recommended Dilutions: WB: 1-2 μg/ml, IHC-P: 0.25-0.5 μg/ml

Reactivity: Human

Immunogen: Recombinant full-length human ALPP protein.

Host: Rabbit

Clonality: Monoclonal

Clone ID: ALPP/2899R

Isotype: IgG

Conjugate: Unconjugated

Purification: Protein A/G chromatography.

Concentration: 1 mg/ml

Product Form: Liquid

Formulation: Supplied in 10mM Phosphate Buffered Saline; without Sodium Azide and carrier free.

Storage: Shipped at 4°C. Upon delivery aliquot and store at -20°C. Avoid freeze / thaw cycles.

General Notes: This monoclonal antibody is also available in a different formulation with BSA and Sodium

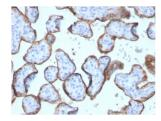
Azide - Anti-Placental Alkaline Phosphatase Antibody [ALPP/2899R] (A248645).

Disclaimer: This product is for research use only. It is not intended for diagnostic or therapeutic use.




## Anti-Placental Alkaline Phosphatase Antibody [ALPP/2899R] - BSA and Azide free (A251827)


## Images:



Immunohistochemical analysis of formalin-fixed, paraffin-embedded human placenta using Anti-Placental Alkaline Phosphatase Antibody [ALPP/2899R].



SDS-PAGE analysis of Anti-Placental Alkaline Phosphatase Antibody [ALPP/2899R] under non-reduced and reduced conditions; showing intact IgG and intact heavy and light chains, respectively. SDS-PAGE analysis confirms the integrity and purity of the antibody.



Western blot analysis of JEG-3 cell lysate using Anti-Placental Alkaline Phosphatase Antibody [ALPP/2899R].