

### Anti-FOXA1 Antibody [FOXA1/1515] - BSA and Azide free (A252044)

#### Specifications:

Name: Anti-FOXA1 Antibody [FOXA1/1515] - BSA and Azide free

Description: Mouse monoclonal [FOXA1/1515] antibody to FOXA1.

Specificity: The transcription factor Forkhead-box A1 (FOXA1), also known as hepatocyte nuclear

factor 3-alpha, is a member of the FOX class of transcription factors.HNF-1 (), and HNF-6 compose, in part, a homeoprotein family designated the hepatocyte nuclear factor family. The various HNF-1 isoforms regulate transcription of genes in the liver as well as in other tissues such as kidney, small intestine and thymus. FOXA1 is expressed in normal breast ductal epithelium and other epithelium in different organs, such as lung, pancreas, bladder, prostate, and colon. Recently, FOXA1 has been shown to be a major determinant of estrogen-ER activity and endocrine response in breast cancer cells. FOXA1 expression correlates with estrogen receptor (ER)-positivity, especially in luminal subtype A breast

cancers, which is associated with favorable prognosis. FOXA1 is useful in the

sub-classification of breast carcinomas.

Applications: Flow Cytometry, IF, WB, IHC-P

Recommended Dilutions: Flow Cytometry: 0.5-1 μg/million cells, IF: 0.5-1 μg/ml, WB: 1-2 μg/ml, IHC-P: 1-2 μg/ml

Reactivity: Human

Cross Reactivity: This antibody does not cross react with Rat.

Immunogen: Recombinant fragment, around amino acids 372-472, of human FOXA1 protein. The exact

sequence is proprietary.

Host: Mouse

Clonality: Monoclonal

Clone ID: FOXA1/1515

Isotype: IgG1

Light Chains: kappa

Conjugate: Unconjugated

Purification: Protein A/G chromatography.

Concentration: 1 mg/ml

Product Form: Liquid

Formulation: Supplied in 10mM Phosphate Buffered Saline; without Sodium Azide and carrier free.



# Anti-FOXA1 Antibody [FOXA1/1515] - BSA and Azide free (A252044)

#### Specifications continued:

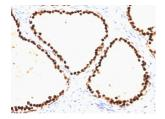
Storage: Shipped at 4°C. Upon delivery aliquot and store at -20°C. Avoid freeze / thaw cycles.

General Notes: This monoclonal antibody is also available in a different formulation with BSA and Sodium


Azide - Anti-FOXA1 Antibody [FOXA1/1515] (A248864).

Disclaimer: This product is for research use only. It is not intended for diagnostic or therapeutic use.


#### Images:



Immunohistochemical analysis of formalin-fixed, paraffin-embedded human prostate carcinoma using Anti-FOXA1 Antibody [FOXA1/1515].



Immunohistochemical analysis of formalin-fixed, paraffin-embedded human prostate carcinoma using Anti-FOXA1 Antibody [FOXA1/1515].



SDS-PAGE analysis of Anti-FOXA1 Antibody [FOXA1/1515] under non-reduced and reduced conditions; showing intact IgG and intact heavy and light chains, respectively. SDS-PAGE analysis confirms the integrity and purity of the antibody.



# Anti-FOXA1 Antibody [FOXA1/1515] - BSA and Azide free (A252044)

## Images continued:



Western blot analysis of HeLa cell lysate using Anti-FOXA1 Antibody [FOXA1/1515].