

Anti-GRP94 Antibody [SPM249] - BSA and Azide free (A253390)

Specifications:

Name: Anti-GRP94 Antibody [SPM249] - BSA and Azide free

Description: Rat monoclonal [SPM249] antibody to GRP94.

Specificity: This antibody recognizes a protein of 94kDa, which is identified as the glucose-regulated

protein 94 (grp94) and also tumor rejection antigen (gp96). Grp94 shows a high degree of sequence homology with the heat shock protein 90 (hsp90). This MAb is highly specific to grp94 and shows minimal cross-reaction with other members of the HSP90 family. Grps are a class of proteins unresponsive to heat shock and are induced by glucose deprivation.

Grp94 has been briefly studied as a prognostic factor in breast cancer.

Applications: Flow Cytometry, IF, WB, IHC-P

Recommended Dilutions: Flow Cytometry: 1-2 μg/million cells, IF: 1-2 μg/ml, WB: 1-2 μg/ml, IHC-P: 1-2 μg/ml

Reactivity: Human, Monkey, Horse, Bovine, Sheep, Pig, Rabbit, Canine, Rat, Mouse, Hamster, Guinea

Pig, Chicken, Xenopus laevis

Immunogen: Native Glucose Regulated Protein 94 purified from chicken oviducts.

Host: Rat

Clonality: Monoclonal

Clone ID: SPM249

Isotype: IgG2a

Light Chains: kappa

Conjugate: Unconjugated

Purification: Protein A/G chromatography.

Concentration: 1 mg/ml

Product Form: Liquid

Formulation: Supplied in 10mM Phosphate Buffered Saline; without Sodium Azide and carrier free.

Storage: Shipped at 4°C. Upon delivery aliquot and store at -20°C. Avoid freeze / thaw cycles.

General Notes: This monoclonal antibody is also available in a different formulation with BSA and Sodium

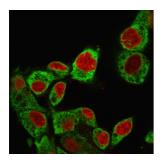
Azide - Anti-GRP94 Antibody [SPM249] (A250210).

Disclaimer: This product is for research use only. It is not intended for diagnostic or therapeutic use.

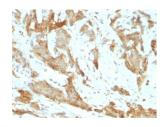


Anti-GRP94 Antibody [SPM249] - BSA and Azide free (A253390)

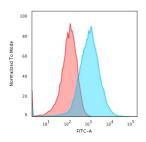
Images:



Immunofluorescent analysis of HePG2 cells stained with Anti-GRP94 Antibody [SPM249] followed by Goat Anti-Mouse IgG (CF® 488) (Green). The nuclear counterstain is RedDot (Red).



Immunohistochemical analysis of formalin-fixed, paraffin-embedded human breast carcinoma using Anti-GRP94 Antibody [SPM249].



Flow cytometric analysis of PFA fixed HePG2 cells using Anti-GRP94 Antibody [SPM249] followed by Goat Anti-Rat IgG (CF® 488) (Blue). Isotype Control (Red).