

## Anti-CD40 Antibody [C40/1605] - BSA and Azide free (A253878)

#### Specifications:

Name: Anti-CD40 Antibody [C40/1605] - BSA and Azide free

Description: Mouse monoclonal [C40/1605] antibody to CD40.

Applications: IF, Flow Cytometry, IHC-P

Recommended Dilutions: IF: 1-2 μg/ml, Flow Cytometry: 1-2 μg/million cells, IHC-P: 1-2 μg/ml

Reactivity: Human

Immunogen: Recombinant full-length human CD40 protein.

Host: Mouse

Clonality: Monoclonal

Clone ID: C40/1605

Isotype: IgG1

Light Chains: kappa

Conjugate: Unconjugated

Purification: Protein A/G chromatography.

Concentration: 1 mg/ml

Product Form: Liquid

Formulation: Supplied in 10mM Phosphate Buffered Saline; without Sodium Azide and carrier free.

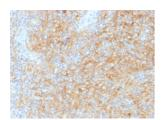
Storage: Shipped at 4°C. Upon delivery aliquot and store at -20°C. Avoid freeze / thaw cycles.

General Notes: This monoclonal antibody is also available in a different formulation with BSA and Sodium

Azide - Anti-CD40 Antibody [C40/1605] (A250698).

Disclaimer: This product is for research use only. It is not intended for diagnostic or therapeutic use.

#### Images:

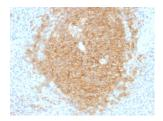


Immunohistochemical analysis of formalin-fixed, paraffin-embedded human Hodgkin's lymphoma using Anti-CD40 Antibody [C40/1605].

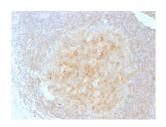


# Anti-CD40 Antibody [C40/1605] - BSA and Azide free (A253878)

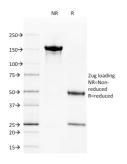
### Images continued:



Immunohistochemical analysis of formalin-fixed, paraffin-embedded human spleen using Anti-CD40 Antibody [C40/1605].



Immunohistochemical analysis of formalin-fixed, paraffin-embedded human tonsil using Anti-CD40 Antibody [C40/1605].



SDS-PAGE analysis of Anti-CD40 Antibody [C40/1605] under non-reduced and reduced conditions; showing intact IgG and intact heavy and light chains, respectively. SDS-PAGE analysis confirms the integrity and purity of the antibody.