

Anti-MRPL28 Antibody [ARC2507] (A307620)

Specifications:

Name: Anti-MRPL28 Antibody [ARC2507]

Description: Rabbit monoclonal [ARC2507] antibody to MRPL28.

Applications: WB, ICC/IF, IP

Recommended Dilutions: WB: 1:500-1:1,000, ICC/IF: 1:50-1:200, IP: 1:500-1:1,000

Reactivity: Human, Mouse, Rat

Immunogen: A synthetic peptide corresponding to a sequence within amino acids 1-100 of human

MRPL28 (Q13084).

Sequence: MPLHKYPVWLWKRLQLREGICSRLPGHYLRSLEEERTPTPVHYRPHGAKFKINPKNGQ

RERVEDVPIPIYFPPESQRGLWGGEGWILGQIYANNDKLSKR

Host: Rabbit

Clonality: Monoclonal

Clone ID: ARC2507

Isotype: IgG

Conjugate: Unconjugated

Purification: Affinity purification.

Molecular Weight: 30 kDa

Product Form: Liquid

Formulation: Supplied in Phosphate Buffered Saline, pH 7.3, with 50% Glycerol, 0.05% BSA, and 0.02%

Sodium Azide.


Storage: Shipped at 4°C. Upon delivery aliquot and store at -20°C. Avoid freeze / thaw cycles.

Disclaimer: This product is for research use only. It is not intended for diagnostic or therapeutic use.

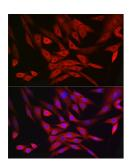


Anti-MRPL28 Antibody [ARC2507] (A307620)

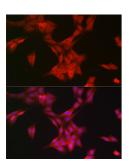
Images:



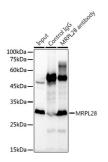
Western blot analysis of extracts of various cell lines, using Anti-MRPL28 Antibody [ARC2507] (A307620) at 1:1,000 dilution. The secondary antibody was Goat Anti-Rabbit IgG H&L Antibody (HRP) at 1:10,000 dilution. Lysates/proteins were present at 25µg per lane. The blocking buffer used was 3% non-fat dry milk in TBST. Detection was with a ECL Basic Kit. Exposure time: 1s.



Immunofluorescence analysis of NIH/3T3 cells using Anti-MRPL28 Antibody [ARC2507] (A307620) at a dilution of 1:100 (40x lens). DAPI was used to stain the cell nuclei (blue).



Immunofluorescence analysis of PC-12 cells using Anti-MRPL28 Antibody [ARC2507] (A307620) at a dilution of 1:100 (40x lens). DAPI was used to stain the cell nuclei (blue).



Immunoprecipitation analysis of $300\mu g$ extracts of K-562 cells using $3\mu g$ of Anti-MRPL28 Antibody [ARC2507] (A307620). This Western blot was performed on the immunoprecipitate using Anti-MRPL28 Antibody [ARC2507] (A307620) at a dilution of 1:1000.