

Synthetic Nanodisc Human TLR9 Protein (A318410)

Specifications:

Name: Synthetic Nanodisc Human TLR9 Protein

Description: Synthetic nanodiscs offer a stable and biologically relevant environment that closely mimics

cell membranes and enables full-length transmembrane human TLR9 protein to be purified

and analysed in vitro.

Applications: ELISA, SDS-PAGE

Expression System: HEK293 cells

Nature: Synthetic

Protein Species: Human

Protein Length: Full length protein.

Molecular Weight: Full length human TLR9 protein has a MW of 115.9 kDa.

Conjugate: Unconjugated

Product Form: Lyophilized

Concentration: Reconstitution dependent.

Formulation: Lyophilized from nanodisc solubilization buffer (20mM Tris-HCl, 150mM NaCl, pH 8.0).


Normally 5%-8% Trehalose is added as a protectant before lyophilization.

Storage: Shipped at 4°C. Lyophilized: Store at -20°C to -80°C. Reconstituted: Aliquot and store at

-80°C. Product is stable for one year. Avoid freeze/thaw cycles.

Disclaimer: This product is for research use only. It is not intended for diagnostic or therapeutic use.

Images:




ELISA plates were pre-coated with Synthetic Nanodisc Human TLR9 Protein (A318410) (0.2 μ g/well). Serial diluted Anti-Flag Tag Antibody solutions were added, washed, and incubated with secondary antibody before ELISA reading. From this data, the EC50 for Anti-Flag Tag Antibody binding with TLR9-Nanodisc is 2.467 μ g/ml.



Synthetic Nanodisc Human TLR9 Protein (A318410)

Images continued:



Synthetic Nanodisc Human TLR9 Protein (A318410) on SDS-PAGE under reducing conditions.

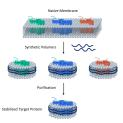


Diagram showing how synthetic nanodiscs containing full-length multi-pass transmembrane proteins in a phospholipid bilayer are generated from native cell membranes.