

## Selicrelumab Biosimilar - Anti-CD40 Antibody - Low endotoxin, Azide free (A323725)


## Specifications:

Name:	Selicrelumab Biosimilar - Anti-CD40 Antibody - Low endotoxin, Azide free
Description:	Recombinant human monoclonal antibody to CD40.
Applications:	ELISA, FACS, Functional Assay, In Vivo
Reactivity:	Human, Cynomolgus Macaque
Host:	Human
Clonality:	Monoclonal
Isotype:	IgG2SA - Human IgG2 with S387A mutation
Light Chains:	kappa
Conjugate:	Unconjugated
Purification:	Protein A affinity chromatography.
Concentration:	Reconstitution dependent.
Molecular Weight:	This antibody has a predicted MW of 146.2 kDa.
Purity:	> 95% (by SDS-PAGE and SEC-HPLC).
Product Form:	Lyophilized
Reconstitution:	Reconstitute with 100µl of sterile double-distilled water to bring antibody to 1mg/ml concentration. Gently shake to solubilize completely. Do not vortex!
Formulation:	Lyophilized from 25mM Histadine, pH 6.2, with 8% Sucrose and 0.01% Tween80.
Storage:	Shipped at 4°C. Lyophilized: Store at -20°C to -80°C. Reconstituted: Aliquot and store at -80°C. Product is stable for one year. Avoid freeze/thaw cycles.
Disclaimer:	This product is for research use only. It is not intended for diagnostic or therapeutic use.

## antibodies

## Selicrelumab Biosimilar - Anti-CD40 Antibody - Low endotoxin, Azide free (A323725)

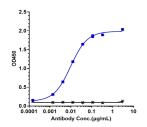
Images:




SDS-PAGE analysis of Selicrelumab Biosimilar - Anti-CD40 Antibody - Low endotoxin, Azide free (A323725) under reducing (R) conditions confirms that the purity of this antibody is greater than 95%.



SEC-HPLC analysis of Selicrelumab Biosimilar - Anti-CD40 Antibody - Low endotoxin, Azide free (A323725) confirms that the purity of this antibody is greater than 95%.



Immobilized recombinant human CD40 protein (His tag) at 2  $\mu$ g/ml is bound by Selicrelumab Biosimilar - Anti-CD40 Antibody - Low endotoxin, Azide free (A323725). EC50 = 0.009782  $\mu$ g/ml.



Selicrelumab Biosimilar - Anti-CD40 Antibody - Low endotoxin, Azide free (A323725) inhibited the tumor growth of MC38 on Humanized CD40 mice. The result showed significant anti-tumor effects.