

## **Anti-ABHD5 Antibody (A82503)**

#### Specifications:

Name: Anti-ABHD5 Antibody

Description: Goat polyclonal antibody to ABHD5.

Applications: ELISA, WB, IHC

Reactivity: Human, Mouse

Immunogen: Synthetic peptide corresponding to Human ABHD5 (internal region).

Sequence: C-FPERPDLADQDR

Host: Goat

Clonality: Polyclonal

Isotype: IgG

Conjugate: Unconjugated

Purification: Purified from goat serum by ammonium sulphate precipitation followed by antigen affinity

chromatography using the immunizing peptide.

Concentration: 100 µg at 0.5 mg/ml.

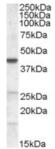
Product Form: Liquid

Formulation: Supplied in Tris Buffered Saline, pH 7.30, with 0.02% Sodium Azide and 0.5% BSA.

Storage: Shipped at 4°C. Upon delivery aliquot and store at -20°C. Avoid freeze / thaw cycles.

Disclaimer: This product is for research use only. It is not intended for diagnostic or therapeutic use.

#### Images:

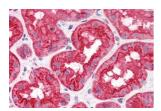


Anti-ABHD5 Antibody (A82503) (0.2μg/ml) staining of NIH3T3 lysate (35μg protein in RIPA buffer). Detected by chemiluminescence.

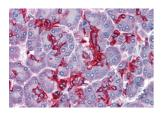


# **Anti-ABHD5 Antibody (A82503)**

### Images continued:



Anti-ABHD5 Antibody (A82503) (3.75μg/ml) staining of paraffin embedded Human Kidney. Steamed antigen retrieval with citrate buffer pH 6, AP-staining.



Anti-ABHD5 Antibody (A82503) (3.75 $\mu$ g/ml) staining of paraffin embedded Human Pancreas. Steamed antigen retrieval with citrate buffer pH 6, AP-staining.