

## **Anti-MaxiKalpha Antibody (A95067)**

### Specifications:

Name: Anti-MaxiKalpha Antibody

Description: Rabbit polyclonal antibody to MaxiKalpha.

Applications: WB, IHC, ELISA

Recommended Dilutions: WB: 1:500-1:1000, IHC: 1:50-1:100, ELISA: 1:10000

Reactivity: Human, Mouse, Rat

Immunogen: Synthetic peptide derived from human MaxiKalpha (amino acids 721-770).

Host: Rabbit

Clonality: Polyclonal

Isotype: IgG

Conjugate: Unconjugated

Purification: Purified from rabbit serum by antigen affinity chromatography using the immunizing peptide.

Molecular Weight: 137kDa

Product Form: Liquid

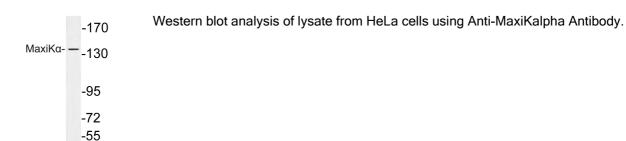
Formulation: Supplied in Phosphate Buffered Saline (without Mg2+ and Ca2+), pH 7.4, with 150mM

NaCl, 0.02% Sodium Azide, and 50% Glycerol.

Storage: Shipped at 4°C. Upon delivery aliquot and store at -20°C. Avoid freeze / thaw cycles.

Disclaimer: This product is for research use only. It is not intended for diagnostic or therapeutic use.

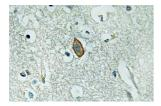
#### Images:



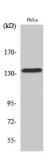


# Anti-MaxiKalpha Antibody (A95067)

## Images continued:



Immunohistochemical analysis of paraffin-embedded human brain tissue using Anti-MaxiKalpha Antibody.



Western blot analysis of various cells using Anti-MaxiKalpha Antibody.