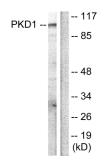


Anti-PKC mu Antibody (A95089)

Specifications:

Images:

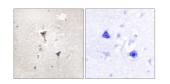


Western blot analysis of lysates from HUVEC cells, treated with PMA 125ng/ml 30' using Anti-PKC mu Antibody. The right hand lane represents a negative control, where the antibody is blocked by the immunising peptide.

antibodies

Anti-PKC mu Antibody (A95089)


Images continued:



Immunohistochemical analysis of paraffin-embedded human brain tissue using Anti-PKC mu Antibody. The right hand panel represents a negative control, where the antibody was pre-incubated with the immunising peptide.



Immunofluorescence analysis of A549 cells using Anti-PKC mu Antibody. The right hand panel represents a negative control, where the antibody was pre-incubated with the immunising peptide.



Western blot analysis of various cells using Anti-PKC mu Antibody.