

Anti-Keratin 8 Antibody (A95180)

Specifications:

Name: Anti-Keratin 8 Antibody

Description: Rabbit polyclonal antibody to Keratin 8.

Applications: WB, IHC, ELISA

Recommended Dilutions: WB: 1:500-1:1000, IHC: 1:50-1:100, ELISA: 1:40000

Reactivity: Human, Mouse, Rat

Immunogen: Synthetic peptide derived from human Keratin 8 (amino acids 434-483).

Host: Rabbit

Clonality: Polyclonal

Isotype: IgG

Conjugate: Unconjugated

Purification: Purified from rabbit serum by antigen affinity chromatography using the immunizing peptide.

Molecular Weight: 53kDa

Product Form: Liquid

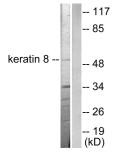
Formulation: Supplied in Phosphate Buffered Saline (without Mg2+ and Ca2+), pH 7.4, with 150mM

NaCl, 0.02% Sodium Azide, and 50% Glycerol.

Storage: Shipped at 4°C. Upon delivery aliquot and store at -20°C. Avoid freeze / thaw cycles.

Disclaimer: This product is for research use only. It is not intended for diagnostic or therapeutic use.

Images:

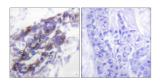


Western blot analysis of lysates from SKOV3 cells using Anti-Keratin 8 Antibody. The right hand lane represents a negative control, where the antibody is blocked by the immunising peptide.

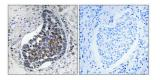


Anti-Keratin 8 Antibody (A95180)

Images continued:



Immunohistochemical analysis of paraffin-embedded human breast carcinoma tissue using Anti-Keratin 8 Antibody. The right hand panel represents a negative control, where the antibody was pre-incubated with the immunising peptide.



Immunohistochemical analysis of paraffin-embedded human lung cancer using Anti-Keratin 8 Antibody 1:100 (4 $^{\circ}$ C overnight). The right hand panel represents a negative control, where the antibody was pre-incubated with the immunising peptide.