

## Anti-NF-kappaB p65 Antibody (A95305)

### Specifications:

Name: Anti-NF-kappaB p65 Antibody

Description: Rabbit polyclonal antibody to NF-kappaB p65.

Applications: WB, ELISA

Recommended Dilutions: WB: 1:500-1:1000, ELISA: 1:40000

Reactivity: Human, Mouse, Rat

Immunogen: Synthetic peptide derived from human NF-kappaB p65 (amino acids 471-520).

Host: Rabbit

Clonality: Polyclonal

Isotype: IgG

Conjugate: Unconjugated

Purification: Purified from rabbit serum by antigen affinity chromatography using the immunizing peptide.

Molecular Weight: 60kDa

Product Form: Liquid

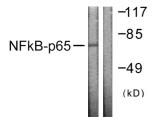
Formulation: Supplied in Phosphate Buffered Saline (without Mg2+ and Ca2+), pH 7.4, with 150mM

NaCl, 0.02% Sodium Azide, and 50% Glycerol.

Storage: Shipped at 4°C. Upon delivery aliquot and store at -20°C. Avoid freeze / thaw cycles.

Disclaimer: This product is for research use only. It is not intended for diagnostic or therapeutic use.

#### Images:



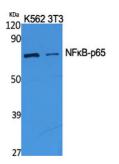
Western blot analysis of lysates from HeLa cells using Anti-NF-kappaB p65 Antibody. The right hand lane represents a negative control, where the antibody is blocked by the

immunising peptide.




# Anti-NF-kappaB p65 Antibody (A95305)

## Images continued:



Western blot analysis of various cells using Anti-NF-kappaB p65 Antibody.



Western blot analysis of HeLa cells using Anti-NF-kappaB p65 Antibody.