

Anti-NIPA Antibody (A96379)

Specifications:

Name: Anti-NIPA Antibody

Description: Rabbit polyclonal antibody to NIPA.

Applications: WB, IF, ELISA

Recommended Dilutions: WB: 1:500-1:1000, IF: 1:100-1:500, ELISA: 1:40000

Reactivity: Human, Mouse, Rat

Immunogen: Synthetic peptide derived from human NIPA (amino acids 320-369).

Host: Rabbit

Clonality: Polyclonal

Isotype: IgG

Conjugate: Unconjugated

Purification: Purified from rabbit serum by antigen affinity chromatography using the immunizing peptide.

Molecular Weight: 55kDa

Product Form: Liquid

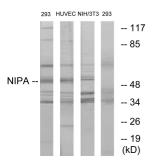
Formulation: Supplied in Phosphate Buffered Saline (without Mg2+ and Ca2+), pH 7.4, with 150mM

NaCl, 0.02% Sodium Azide, and 50% Glycerol.

Storage: Shipped at 4°C. Upon delivery aliquot and store at -20°C. Avoid freeze / thaw cycles.

Disclaimer: This product is for research use only. It is not intended for diagnostic or therapeutic use.

Images:

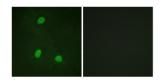


Western blot analysis of lysates from 293/HuvEc/NIH/3T3 using Anti-NIPA Antibody. The right hand lane represents a negative control, where the antibody is blocked by the immunising peptide.

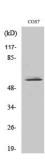


Anti-NIPA Antibody (A96379)

Images continued:



Immunofluorescence analysis of HeLa cells using Anti-NIPA Antibody. The right hand panel represents a negative control, where the antibody was pre-incubated with the immunising peptide.



Western blot analysis of various cells using Anti-NIPA Antibody.