

Anti-GPR173 Antibody (A96878)

Specifications:

Name: Anti-GPR173 Antibody

Description: Rabbit polyclonal antibody to GPR173.

Applications: WB, ELISA

Recommended Dilutions: WB: 1:500-1:1000, ELISA: 1:1000

Reactivity: Human, Mouse, Rat

Immunogen: Synthetic peptide derived from human GPR173 (amino acids 251-300).

Host: Rabbit

Clonality: Polyclonal

Isotype: IgG

Conjugate: Unconjugated

Purification: Purified from rabbit serum by antigen affinity chromatography using the immunizing peptide.

Molecular Weight: 41kDa

Product Form: Liquid

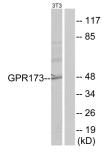
Formulation: Supplied in Phosphate Buffered Saline (without Mg2+ and Ca2+), pH 7.4, with 150mM

NaCl, 0.02% Sodium Azide, and 50% Glycerol.

Storage: Shipped at 4°C. Upon delivery aliquot and store at -20°C. Avoid freeze / thaw cycles.

Disclaimer: This product is for research use only. It is not intended for diagnostic or therapeutic use.

Images:

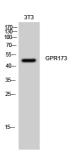


Western blot analysis of lysates from NIH/3T3 cells using Anti-GPR173 Antibody. The right hand lane represents a negative control, where the antibody is blocked by the immunising peptide.

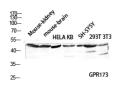


Anti-GPR173 Antibody (A96878)

Images continued:



Western blot analysis of 3T3 cells using Anti-GPR173 Antibody.



Western blot analysis of mouse kidney, mouse brain, HELA, KB SH, SY5Y, 293T, 3T3 lysis using Anti-GPR173 Antibody.