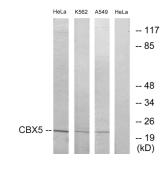


## Anti-CBX5 Antibody (A99464)

## Specifications:

Name:	Anti-CBX5 Antibody
Description:	Rabbit polyclonal antibody to CBX5.
Applications:	WB, ELISA
Recommended Dilutions:	WB: 1:500-1:1000, ELISA: 1:20000
Reactivity:	Human, Mouse
Immunogen:	Synthetic peptide derived from human CBX5 (amino acids 41-90).
Host:	Rabbit
Clonality:	Polyclonal
lsotype:	lgG
Conjugate:	Unconjugated
Purification:	Purified from rabbit serum by antigen affinity chromatography using the immunizing peptide.
Molecular Weight:	22kDa
Product Form:	Liquid
Formulation:	Supplied in Phosphate Buffered Saline (without Mg2+ and Ca2+), pH 7.4, with 150mM NaCl, 0.02% Sodium Azide, and 50% Glycerol.
Storage:	Shipped at 4°C. Upon delivery aliquot and store at -20°C. Avoid freeze / thaw cycles.
Disclaimer:	This product is for research use only. It is not intended for diagnostic or therapeutic use.

## Images:




Western blot analysis of lysates from HeLa, A549, and K562 cells using Anti-CBX5 Antibody. The right hand lane represents a negative control, where the antibody is blocked by the immunising peptide.

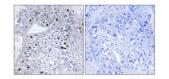


## Anti-CBX5 Antibody (A99464)

Images continued:



Western blot analysis of various cells using Anti-CBX5 Antibody.



Immunohistochemical analysis of paraffin-embedded human lung cancer using Anti-CBX5 Antibody 1:100 (4°C overnight). The right hand panel represents a negative control, where the antibody was pre-incubated with the immunising peptide.