

Anti-Ferritin Heavy Chain Antibody [FTH/2081] (A248634)

Specifications:

Name:	Anti-Ferritin Heavy Chain Antibody [FTH/2081]
Description:	Mouse monoclonal [FTH/2081] antibody to Ferritin Heavy Chain.
Applications:	WB, IHC-P
Recommended Dilutions:	WB: 1-2 μg/ml, IHC-P: 1-2 μg/ml
Reactivity:	Human
Immunogen:	Recombinant fragment, around amino acids 58-180, of human FTH1 protein. The exact sequence is proprietary.
Host:	Mouse
Clonality:	Monoclonal
Clone ID:	FTH/2081
Isotype:	lgG2c
Light Chains:	kappa
Conjugate:	Unconjugated
Purification:	Protein A/G chromatography.
Concentration:	200 µg/ml
Product Form:	Liquid
Formulation:	Supplied in 10mM Phosphate Buffered Saline with 0.05% BSA and 0.05% Sodium Azide.
Storage:	Shipped at 4°C. Upon delivery aliquot and store at -20°C. Avoid freeze / thaw cycles.
General Notes:	This monoclonal antibody is also available in a different formulation without BSA and Sodium Azide - Anti-Ferritin Heavy Chain Antibody [FTH/2081] - BSA and Azide free (A251816).
Disclaimer:	This product is for research use only. It is not intended for diagnostic or therapeutic use.

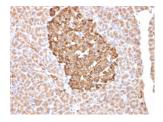
antibodies

Anti-Ferritin Heavy Chain Antibody [FTH/2081] (A248634)

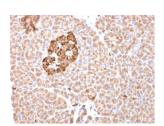
Images:



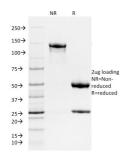
Western blot analysis of HeLa cell lysate using Anti-Ferritin Heavy Chain Antibody [FTH/2081].



Immunohistochemical analysis of formalin-fixed, paraffin-embedded human pancreas using Anti-Ferritin Heavy Chain Antibody [FTH/2081].



Immunohistochemical analysis of formalin-fixed, paraffin-embedded human pancreas using Anti-Ferritin Heavy Chain Antibody [FTH/2081].



SDS-PAGE analysis of Anti-Ferritin Heavy Chain Antibody [FTH/2081] under non-reduced and reduced conditions; showing intact IgG and intact heavy and light chains, respectively. SDS-PAGE analysis confirms the integrity and purity of the antibody.