

## **Anti-FOXP3 Antibody [FXP3/197] (A249573)**

#### Specifications:

Name: Anti-FOXP3 Antibody [FXP3/197]

Description: Mouse monoclonal [FXP3/197] antibody to FOXP3.

Specificity: This antibody recognizes a protein of 47-55kDa, which is identified as FOXP3. Its precise

epitope is not known, but it has been mapped to the N-terminal portion of the protein. The FOX family of transcription factors is a large group of proteins that share a common DNA binding domain termed a winged-helix or forkhead domain. During early development, FOXP1 and FOXP2 are expressed abundantly in the lung, with lower levels of expression in neural, intestinal and cardiovascular tissues, where they act as transcription repressors. FOXP1 is widely expressed in adult tissues, while neoplastic cells often exhibit a dramatic change in expression level or localization of FOXP1. Mutations in FOXP3 gene cause IPEX, a fatal, X-linked inherited disorder characterized by immune dysregulation. The FOXP3 protein is essential for normal immune homeostasis. Specifically, FOXP3 represses transcription through a DNA binding forkhead domain, thereby regulating T cell activation.

Applications: Flow Cytometry, WB, IHC-P

Recommended Dilutions: Flow Cytometry: 1-2 μg/million cells, WB: 1-2 μg/ml, IHC-P: 1-2 μg/ml

Reactivity: Human, Monkey, Mouse

Immunogen: Recombinant full-length human FOXP3 protein.

Host: Mouse

Clonality: Monoclonal

Clone ID: FXP3/197

Isotype: IgG1

Light Chains: kappa

Conjugate: Unconjugated

Purification: Protein A/G chromatography.

Concentration: 200 µg/ml

Product Form: Liquid

Formulation: Supplied in 10mM Phosphate Buffered Saline with 0.05% BSA and 0.05% Sodium Azide.

Storage: Shipped at 4°C. Upon delivery aliquot and store at -20°C. Avoid freeze / thaw cycles.



# **Anti-FOXP3 Antibody [FXP3/197] (A249573)**


### Specifications continued:

General Notes: This monoclonal antibody is also available in a different formulation without BSA and

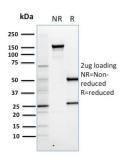
Sodium Azide - Anti-FOXP3 Antibody [FXP3/197] - BSA and Azide free (A252753).

Disclaimer: This product is for research use only. It is not intended for diagnostic or therapeutic use.

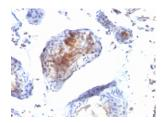
### Images:



Immunohistochemical analysis of formalin-fixed, paraffin-embedded human tonsil using Anti-FOXP3 Antibody [FXP3/197].



SDS-PAGE analysis of Anti-FOXP3 Antibody [FXP3/197] under non-reduced and reduced conditions; showing intact IgG and intact heavy and light chains, respectively. SDS-PAGE analysis confirms the integrity and purity of the antibody.



Immunohistochemical analysis of formalin-fixed, paraffin-embedded human testicular carcinoma using Anti-FOXP3 Antibody [FXP3/197].