

Anti-alpha Smooth Muscle Actin Antibody [ACTA2/791] (A249896)

Specifications:

Name: Anti-alpha Smooth Muscle Actin Antibody [ACTA2/791]

Description: Mouse monoclonal [ACTA2/791] antibody to alpha Smooth Muscle Actin.

Applications: Flow Cytometry, IF, IHC-P

Recommended Dilutions: Flow Cytometry: 1-2 μg/million cells, IF: 1-2 μg/ml, IHC-P: 0.25-0.5 μg/ml

Reactivity: Human, Rat

Immunogen: Recombinant full-length human ACTA2 protein.

Host: Mouse

Clonality: Monoclonal

Clone ID: ACTA2/791

Isotype: IgG2a

Light Chains: kappa

Conjugate: Unconjugated

Purification: Protein A/G chromatography.

Concentration: 200 μg/ml

Product Form: Liquid

Formulation: Supplied in 10mM Phosphate Buffered Saline with 0.05% BSA and 0.05% Sodium Azide.

Storage: Shipped at 4°C. Upon delivery aliquot and store at -20°C. Avoid freeze / thaw cycles.

General Notes: This monoclonal antibody is also available in a different formulation without BSA and

Sodium Azide - Anti-alpha Smooth Muscle Actin Antibody [ACTA2/791] - BSA and Azide

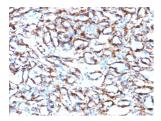
free (A253076).

Disclaimer: This product is for research use only. It is not intended for diagnostic or therapeutic use.




Anti-alpha Smooth Muscle Actin Antibody [ACTA2/791] (A249896)

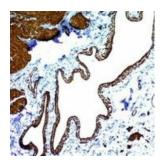
Images:



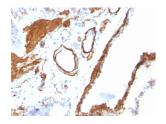
Immunohistochemical analysis of formalin-fixed, paraffin-embedded human angiosarcoma using Anti-alpha Smooth Muscle Actin Antibody [ACTA2/791].



Immunohistochemical analysis of formalin-fixed, paraffin-embedded human leiomyosarcoma using Anti-alpha Smooth Muscle Actin Antibody [ACTA2/791].



Immunohistochemical analysis of formalin-fixed, paraffin-embedded human colon carcinoma using Anti-alpha Smooth Muscle Actin Antibody [ACTA2/791].



Immunohistochemical analysis of formalin-fixed, paraffin-embedded rat lung using Anti-alpha Smooth Muscle Actin Antibody [ACTA2/791].