

Anti-beta III Spectrin Antibody [SPTBN2/2979R] (A250050)

Specifications:

Name: Anti-beta III Spectrin Antibody [SPTBN2/2979R]

Description: Recombinant rabbit monoclonal [SPTBN2/2979R] antibody to beta III Spectrin.

Specificity: Spectrin is an actin binding protein that is a major component of the plasma membrane

skeleton. Spectrins function as membrane organizers and stabilizers by forming dimers,

tetramers and higher polymers. Vertebrate spectrins have two alpha-subunits

(alpha-I/alpha-II) four beta-subunits (beta-I-beta-IV) and a beta-H subunit creating diversity and specialization of function. Spectrin III is highly expressed in brain, kidney, pancreas and liver, and at lower levels in lung and placenta. Spectrin beta 3 is primarily expressed in nervous tissues with highest expression levels in the cerebellum, where it is found in

Purkinje cell soma and dendrites.

Applications: WB, IHC-P

Recommended Dilutions: WB: 1-2 μg/ml, IHC-P: 1-2 μg/ml

Reactivity: Human, Rat, Mouse

Immunogen: Recombinant fragment, around amino acids 356-475, of human SPTBN2 protein. The exact

sequence is proprietary.

Host: Rabbit

Clonality: Monoclonal

Clone ID: SPTBN2/2979R

Isotype: IgG

Conjugate: Unconjugated

Purification: Protein A/G chromatography.

Concentration: 200 µg/ml

Product Form: Liquid

Formulation: Supplied in 10mM Phosphate Buffered Saline with 0.05% BSA and 0.05% Sodium Azide.

Storage: Shipped at 4°C. Upon delivery aliquot and store at -20°C. Avoid freeze / thaw cycles.

General Notes: This monoclonal antibody is also available in a different formulation without BSA and

Sodium Azide - Anti-beta III Spectrin Antibody [SPTBN2/2979R] - BSA and Azide free

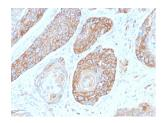
(A253230).

Disclaimer: This product is for research use only. It is not intended for diagnostic or therapeutic use.




Anti-beta III Spectrin Antibody [SPTBN2/2979R] (A250050)

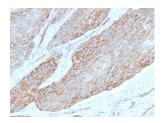
Images:




Immunohistochemical analysis of formalin-fixed, paraffin-embedded human pancreas using Anti-beta III Spectrin Antibody [SPTBN2/2979R].



SDS-PAGE analysis of Anti-beta III Spectrin Antibody [SPTBN2/2979R] under non-reduced and reduced conditions; showing intact IgG and intact heavy and light chains, respectively. SDS-PAGE analysis confirms the integrity and purity of the antibody.



Immunohistochemical analysis of formalin-fixed, paraffin-embedded human pancreas using Anti-beta III Spectrin Antibody [SPTBN2/2979R].



Western blot analysis of human HeLa cell lysate using Anti-beta III Spectrin Antibody [SPTBN2/2979R].